

# Meville Little Athletics Centre



melvilleroar.com



### PROUD SPONSOR OF THIS PUBLICATION SUPPORTING THE COMMUNITY





#### MELVILLE ROAR

Home of the Melville Athletics Club and Melville Little Athletics Centre

Dear Members.

Welcome to the 2022/2023 season with Melville Roar.

We are sure to have many returning and new athletes inspired by Australia's recent successes at the Birmingham 2022 Commonwealth Games and the World Athletics Championships Oregon 2022. If you followed the events on social media you would have noticed that many athletes started their journey with Little Athletics – it's exciting to think this could be you one day too!

This, our "Orange Book", is provided as a quick guide to Little Athletics activities for the Summer Season at Melville and Little Athletics State Events in WA. It is also a way for us to recognise the achievements of our committed and talented athletes over the previous Summer and Winter Seasons.

In spite of the continued challenges of Covid-19, we were fortunate to complete a full season with an impressive 21 new Centre Records. Our athletes were also successful at the Little Athletics State Championships with an abundance of PB's, medals and Open Records. We were very proud to have had representatives chosen for the 2022 Coles Australian Little Athletics Championships.

The WA Athletics Stadium track replacement will commence in Oct'22 the result of which is changes to the previous timings of State Events. This season will also see athletics in WA progress towards the planned One Sport model with changes to the qualification and operation of the State Championships. Both will lead to an exciting season ahead with lots of action in track and field.

As always, everyone's contribution and participation is what leads Little Athletics to provide memories. Together, our contributions support not only our children, but everyone in our Centre to develop foundation athletics skills, friendships and life skills.

Finally, we would like to acknowledge the Bibbulmun people as the Traditional Owners of the land on which we train and compete and pay our respect to the Whadjuk people, and Elders both past and present.

Kind regards
MAC Executive Committee

#### **TABLE OF CONTENTS**

SUMMER SEASON CALENDAR 2022-2023	4
MELVILLE ATHLETICS CENTRE CONTACTS 2022-2023	7
HISTORY OF MELVILLE LITTLE ATHLETICS CENTRE	g
STRUCTURE OF LITTLE ATHLETICS IN WA	10
GENERAL INFORMATION	11
SAFETY	14
CLUB ROSTERS & SITE MANAGEMENT	16
RULES FOR MELVILLE COMPETITION	18
INTER-CENTRE AND STATE COMPETITIONS	21
CENTRE AWARDS AND CRITERIA	<b>2</b> 4
SEASON AWARDS 2021-2022	27
SEASON RESULTS 2021-2022	31
CENTRE RECORDS	38
OPEN RECORDS	43
COMPETITION STANDARDS	49
2022-23 ACHIEVEMENT RIBBON PERFORMANCE LEVELS – GIRLS	53
2022-23 ACHIEVEMENT RIBBON PERFORMANCE LEVELS – BOYS	

#### **Summer Season Calendar 2022-2023**

Day	Date	Start Time	Event	BBQ	Venue	
2022						
	8 Oct		Program 1	MAC		
	15 Oct		Program 2	MAC		
	22 Oct		Program 1	РВ		
Saturday	29 Oct	7:45 am	Program 2 – PCH Fundraiser	LM	Len Shearer	
Saturday	5 Nov	7.45 alli	Program 1	OL	Reserve	
	12 Nov		Program 2 – Life Members Day	BW		
	19 Nov		Program 1	MAC		
	26 Nov		Program 2	РВ		
Sat & Sun	3 & 4 Dec		State Combined Events Championships		Ern Clark	
Catumday	10 Dec	7.45	Program 1	LM	Lan Channan	
Saturday	17 Dec	7:45 am	Program 2	OL	Len Shearer	
		CHRISTM	IAS & NEW YEAR BREAK			
2023						
	14 Jan		Program 1 - Twilight	BW		
Saturday	21 Jan	4:45 pm	Program 2 - Twilight	MAC	Len Shearer	
	28 Jan		Special Event - Twilight	MAC		
Saturday	4 Feb		State Relay Championships		WA Athletics Stadium	
Caturday	11 Feb	7:45 am	Centre Champs - Program 1	MAC	Len Shearer	
Saturday	18 Feb	7.45 am	Centre Champs - Program 2	MAC		
Sat & Sun	25 & 26 Feb		Zones Championships		TBA	
Fri - Sun	3 - 5 Mar		State T&F Championships		WA Athletics Stadium	
Sunday	12 Mar	3:00 pm	Centre AGM & Wind-up		Len Shearer	
Fri - Sun	17 - 19 Mar		State Junior T&F Champs		WA Athletics Stadium	
ТВА	ТВА		Junior Challenge		WA Athletics Stadium	

Note: Dates are subject to change as a result of any restrictions imposed for Covid-19

## Program 1

15/16/17G	D					1500M						300MH				H				400M				1				100M
15/16/17B	Walk/Jav					1			100/110MH			800M 3				SP I				7						200M		1
14G	a					1500M						200MH				유				400M				TJ				100M
14B	Walk/Jav								90MH			800M				SP						LJ				Z00M		
13G		H						1500M					200MH				TJ				400M				О		100M	
13B	1500MW		JAV					80MH			800M					Ľ				SP			Z00M					
12G			1500M					TJ 8			3		Q			_	400M			0)	Н					100M		
12B	1500MW						80MH			800M			3					SP				JAV					200M	
116	`	1500M					ω_	유		8		1	_		100M				Q			,		400M				
118					1100MW		80MH				SP				800M				JAV			200M				П		
10G								SP				70M		H				400M				٥			100M			
10B			HM09		1100MW				LJ				800M			TURBO			200M									
96		7								٥			M07			100M						400M		SP				
9B		700MW		HM09				TURBO						800M				H							200M			
8G					SP						M07				200M				Γ									
8B				HW09					200M					TURBO			a			100M								
52		dS				۲٦				W0Z				Z00M														
7B		<b>60MH</b>				Q					Vortex			V		300M			100M									
99		SP				П				M07	,,			200M														
<b>6B</b>		HM09				۵					Vortex								100M									

Program will commence on time at 7:45am or 4:45pm for twilights with the first marshal call approximately 5 minutes before the start time. The program will finish approximately 12 noon. These are indicative times only as program will at times be ahead or behind schedule.

The order of events may change at the discretion of the Arena Manager.

U14-17 program will commence Discus, Walks and Javelin at 7:45am/4:45pm. U14-17 walkers proceed to Javelin immediately on completion of the walk and will be entitled to throw. Athletes late to Javelin that did not participate in the walk will not be entitled to throw.

## Program 2

ŀ	ľ	r	Ī	f												!			
9 9		7B 7G		8B	8G	9B	9G	10B	10G	11B	116	12B	12G	13B	13G	14B	14G	15/16/17B	15/16/17B 15/16/17G
													1500MW	1500M	1500MW	۵	Walk/Jav	٥	Walk/Jav
20	S HW09	SP 60	HM09			C	700MW	D		1500M									
					НМ09				1100MW			1500M			JAV				
							60MH												
Ω	1	n D		SP					НШ09		1100MW			ſΗ					
																1500M		1500M	
											нш08		80MH						
							TURBO	SP		H		T			80MH				
l					500M				LJ								80MH		90/100MH
l	7	70M				٥							800M						
$\rightarrow$	Vortex	γ	Vortex 70	70M							SP				M008				
								M07		TJ						200MH	800M	300MH	800M
						70M			M008			٥	LJ	200MH					
	2	200M			TURBO		800M	H											
			2	200M						100M	M008								
		30	300M			100M			TURBO						۲٦	로	SP	ſН	SP
					٥							400M		LT					
							HJ	400M					SP						
=	100M	10	100M LJ	٦					M002	Q	ΛYΓ								
					100M										dS	400M		400M	Z00M
												H		400M					
						400M					M002		JAV				۲٦		LJ
															M002				
						SP				400M						LT		LT	
							200M	100M						D					
											۲٦	100M					Z00M		
													200M	100M					
																100M		100M	
	٥					1		٠, ,					-					, ,	F

Program will commence on time at 7:45am or 4:45pm for twilights with the first marshal call approximately 5 minutes before the start time. The program will finish approximately 12 noon. These are indicative times only as program will at times be ahead or behind schedule.

The order of events may change at the discretion of the Arena Manager.

U14-17 program will commence Discus, Walks and Javelin at 7:45am/4:45pm. U14-17 walkers proceed to Javelin immediately on completion of the walk and will be entitled to throw. Athletes late to Javelin that did not participate in the walk will not be entitled to throw.

#### **Melville Athletics Centre Contacts 2022-2023**

#### **Executive Committee**

Position	Person
President	Graham Cowin
Vice President	Andrew Angelatos
Treasurer	Anita Downing
Secretary	Executive Officer
Member Portfolios	
Arena	Andrew Angelatos
Assistant Arena	Mark Stott
Canteen	Lagi McCarthy
Championships & Officials	Rebecca Gray
Coaching & Development	Michelle Singleton
Technical	Dan Palmer
Winter	Vacant

#### **Committee Support**

Executive Officer	Carole Adams
Seniors Manager	Tanya Bailey
Assistant Field Manager	Phil Riemann
First Aid Officer	Laura Groombridge
Website Manger	Dean Fearnall

#### **Centre Captains**

Emily Bailey	Brentwood Little Athletics Club
Olivia Sanderson	Palmyra Bicton Little Athletics Club

In the first instance please submit any questions to your Club Manager.

Please direct any Centre enquiries to the Executive Officer at <a href="macexecutiveofficer@gmail.com">macexecutiveofficer@gmail.com</a> for distribution to the appropriate member.

#### **Club Contacts**

Brentwood Bolts Club Manager Alasdair Dempsey Registrar Tara Pike Email brentwood@melvilleroar.com Uniform Brentwood club singlet and black shorts Training Nights 5pm Tuesday (U11+) and 4:45pm Wednesday (U6-U10) Len Shearer Reserve Training Ground Leeming Stars Club Manager Gavin Turner Registrar Libby Garrigan Fmail leeming@melvilleroar.com Uniform Leeming club singlet and black shorts Training Nights 5pm Tuesday (U11+) and 4:45pm Wednesday (U6-U10) Training Ground Len Shearer Reserve Olympia Club Manager Sheldon Jones Registrar Ian Gawthrope **Email** olvmpia@melvilleroar.com Uniform Olympia club singlet and black shorts 5pm Tuesday (U11+) and 4:45pm Wednesday (U6-U10) **Training Nights** Training Ground Len Shearer Reserve Palmyra Bicton Club Manager Anita Downing Registrar Ginetta Bernard Email Palmyra-bicton@melvilleroar.com Uniform Palmyra/Bicton club singlet and black shorts **Training Night** 5pm Tuesday (U11+) Len Shearer Reserve **Training Ground** Training Night 4:30pm Wed (U6-U10) Training Ground Palmyra Primary School

#### **History of Melville Little Athletics Centre**

Melville Little Athletics Centre was founded in 1969, with the first competition being held in November 1969 with over 1000 athletes competing. The inaugural competition was held at Tomkins Park, moving to Marmion Reserve in 1975 and then our current home at Len Shearer in 1981.

Melville has had past athletes represent us at State, National and International Competitions and their abilities are shown in some of the long-standing Centre records you can still see in here. Fred Martin represented Australia in the 1984 Los Angeles Olympics in the 100m and 200m and still holds the U20 National 200m record. Shane Hair represented Australia in the 1998 Commonwealth Games and held National Long Jump Titles from 1997 to 1999. Some of these record holders shifted from athletics to become champions in other sports, including basketball and football.

The success of our Centre comes not only from the athletes, but the parents who have contributed to both Clubs and the Centre. Our Life Members below, are recognised for their exceptional service to our Centre and we would like to extend our appreciation to them for where we are today.

#### Life Members

Chris Chequer	Eric Christian (dec)	Chris Craggs	Lorraine Feddema
Doug Hancy (dec)	Kaye Hair (dec)	Jenny Hazell	Milan Klauz
Diane Lowe	Tracey Robinson	Merrill Straughan	Trevor Straughan (dec)
Jim Turnbull (dec)	Darren Wright	Teresa Blackman	Julie Pearman-Johns
Brett Johns	Mark Blackman	Ross Keane	Roger Hinton
Neil Hancy	Simon Kenworthy-Groen	Graham Cowin	

#### **Eric Christian Athlete Life Membership**

Established in 2012-13 and renamed after life member, Mr. Eric Christian in 2015, this award recognises the dedication and contribution of athletes who have been registered and competed with Melville from U7-U17.

2013	Alyx Robinson (PB).
2014	Nicole (Bobbi) Clark (LM) & Kate Holt (OL).
2016	Andrew Gill (PB), Reid Hinton (OL) & John Craggs (BB).
2017	Mikayla Johns (PB) & Jizelle Kenworthy-Groen (BB).
2018	Caitlin Blackman (OL), Isabella Reeves (PB) & Raynor Keane (BW).
2019	Laura Hegedus (LM), Lyndon Kenworthy-Groen (LM) & Courtney Johns (PB).
2021	Caitlin Hodgkinson (BW), Charlotte George (BW), Brandon George (LM)
2022	None Awarded

#### Structure of Little Athletics in WA

The Little Athletics Program is offered at Centres throughout Australia, with Little Athletics in WA being governed by Athletics West.

#### **Athletics West**

Athletics West provides control and direction of Little Athletics at State level. In WA we have one state body for both Little Athletics and the Senior Program who conduct state events and undertake activities to promote and advance athletics in WA. They run all State Championships and prepare and enter West Australian teams in national athletics competition.

Athletics West have a website www.athleticswest.com.au that provides information on state events, including their results; Rules of Competition and opportunities for coaching development. They also have a Facebook page to keep up-to-date with events.

#### Centre

A Centre is the body that organises and conducts the weekly competitions for local Little Athletics athletes. Centres design their own program and timetable, register members and co-ordinate the activities of volunteers. Centres can be a hub for athletes from surrounding areas or they may be made up of multiple clubs.

At Melville Athletics Centre we have an Executive Committee that works with our clubs to provide our summer athletics meets. We also have officers that support senior and winter competitors. At State and Winter Competitions, all athletes compete for Melville and wear the Melville Roar uniform.

Melville Athletics Club has a website www.melvilleroar.com that contains Melville Roar specific information. We also have a Facebook page; Melville Roar Athletics Club for up-to-date information on our training and events and our Melville Roar Buy and Sell group.

#### Club

Melville has four Clubs each identified by different coloured uniforms. Each club has a small management committee of volunteers to support activities like coaching and arranging parent rosters. Clubs organise training sessions for their athletes, and are the main channel of communication to athletes to keep them informed of any nomination forms or events that are being held.

#### **General Information**

The content in this book is a summary of key information about how we run our program. Please see our website for our full By-Laws and Policies and speak to your Club Manager if you have any queries.

#### **Facilities**

Little Athletics meets are held at Len Shearer Reserve, Booragoon on Saturday mornings and twilight event evenings as detailed in the Summer Season Calendar. All competitors and volunteers are expected to take care of the track, equipment and surrounding areas.

If there is a safety concern at the facilities please speak to your Club Manager, the Arena Manager or an Executive Committee member.

#### Age Grouping and Registration

Little Athletics cater for boys and girls aged between 5 and 16 for enrolment in the U6-U17 age groups.

For 2022/23 Age Groups are as follows based on the child's age at midnight 31 December:

Age Group		U7									U16	
Year Born	2017	2016	2015	2014	2013	2012	2011	2010	2009	2008	2007	2006

A birth certificate (or alternative 'proof of age') must be sighted by the Club Registrar or uploaded to Results HQ to demonstrate proof of age for all new registrations.

The official registration period is from 1 October to the 30 September and an athlete will compete in the same age group for the Summer and Winter seasons. Further details on the Winter Season can be found in the back of this book.

Unless the program and Arena Manager allow for a multi age group event, no athlete is permitted to run outside their registered age group. The exception is the U15, U16 and U17 age groups who will compete in the same program due to limited numbers in these age groups. The results however, will be recorded as per each age group.

#### **Program Management**

Events are directed by the announcer over the PA system from the start to completion of the program. The announcer will endeavour to keep all events rotating. Competitors and parents need to listen out for the announcer throughout each competition, as there may on occasion be slight changes to the order of events.

Events are programmed for a minimum delay whilst providing adequate breaks for each age group and being cognisant of the number of athletes in age groups to be rotated. The Arena Manager and Assistant Arena Manager, working closely with the announcer, may modify the program if/when problems arise to ensure that an early as possible finish is achieved.

Any program issues need to be raised with your Club Manager in the first instance.

#### **Club Parent Rosters**

Parent participation in club rosters is essential for the success of our competition. See Club Rosters and Site Management for further information.

#### Marshalling

All competitors will be called approximately five minutes and then three minutes prior to the commencement of events. Athletes in age groups U6 to U8 are to report to the marshalling tent where they will be escorted to their events. U9 to U17 are to report directly to the site or event start line where they will be marshalled.

Club Managers and parents are asked to listen carefully to all announcements to assist athletes in not missing events. Athletes may join events late but may not make up missed trials except at the discretion of the Key Official.

#### **Heats and Field Sites**

In each track event, competitors are ordered after their initial participation in the event, according to best achieved times. This will enable heats in following weeks to be as even as possible.

In field events, competitors are listed according to their performance after the first weeks of competition. Age groups with large numbers will be split over two sites at field events.

#### Results

Results HQ is the platform used by Little Athletics in WA to collate event results and organise event start lists each week. You log in to this online application using the details you set up at registration to see your weekly results and compare your event performance over the season. Melville results will be available within two working days after each program.

#### **Parent and Spectator Behaviour**

All officials at Melville are volunteers and deserve respect from athletes, parents and spectators. Due to the nature of sport, there will be times when errors will occur. If there is an issue with the operation of a site, this must be raised as soon as practical through your Club Manager and not with the volunteers on site.

If there is disruption by a parent or spectator on site this will be considered a breach of our Code of Conduct. Please see the Code of Conduct on our website for further information.

#### **Photography**

If you plan to take photos or footage that include children or young persons that are not your own, please obtain permission from the child's parent or guardian prior, particularly if they can be identified and you intend to post the images on to social media.

Coaches must inform any athlete and guardian(s) if they want to record the athlete as a tool to analyse and improve performance.

Athlete photos used for Melville Roar promotional purposes will have parent's prior permission.

#### **Melville Roar Seniors**

Melville Roar Athletics Club competes under the affiliation of Athletics West (AW) who conduct senior athletic meets at the WA Athletics Stadium for athletes registered in the Strive Competition. Melville Roar Seniors requires a separate registration.

Meets are usually held on a Friday evening, however there will be some changes to location and times in 2022/2023 due to the WAAS upgrade. The calendar of events can be found on the Athletics West website – www.athleticswest.com.au.

The program of events follows a 4-week cycle (A to D) and covers all the events from sprints, middle distance, throws, jumps and walks. Essentially, any event you will see at the Olympics is conducted, except for the Marathon.

Technical specifications for events, such as hurdle heights and distances, throwing implement weights, may vary from Little Athletics specifications.

There are fees associated with nominating for each seniors competition that must be done weekly – see AW website.

Melville Seniors Athletes wear the Melville Roar uniform and are required to wear their AW assigned competition number as opposed to the Little Athletics assigned competition number.

#### Complaints

Any complaints must be raised through your Club Manager. It is the Club(s) responsibility to take complaints or any discrepancies to the Melville Centre President or Arena Manager (preferably in writing) in a timely manner, so that matters can be dealt with fairly and appropriately.

#### Safety

#### Accidents. First Aid and Insurance

In the event of an athlete requiring First Aid assistance please report to the announcer or ask the site key official to radio the announcer who will request the First Aid Officer attends. All accidents are to be reported immediately to the First Aid Officer. A small first aid area is set up inside the roller door entry to our Clubroom during each competition. An Injury Report Form must be completed and lodged with the First Aid Officer.

Insurance is provided through Athletics West and further information is available on their website, currently under About> Policies & Reports.

#### **Covid 19 Safety Plan**

A Covid 19 Safety Plan is in place and will be reviewed in response to any local changes.

#### Please:

- Wash your hands
- Maintain physical distancing where practical
- Do not attend training or competition if you or your child are unwell

Hand sanitiser is available from the clubrooms if needed.

#### Working with Children Regulations

Any regular volunteer at training or competition who is not a parent or guardian of a child participating must obtain a Working with Children Card (WWCC). Please speak to the Executive Officer to make arrangements for this as it needs to be supported by the Centre and included on the Centre register.

#### **Smoke Free Policy**

Smoking is prohibited in ALL areas of competition and in the clubrooms and its surrounds. This also includes ALL functions organised by the Centre or Association.

#### Weather

If a centre program or events are cancelled due to weather the events will not be made up in subsequent weeks.

If an event is cancelled prior to athletes being marshalled, this event will be deemed as not being conducted and will not count towards event attendance for purposes of eligibility to compete at Centre Championships.

#### Wet Weather Policy

A decision to cancel, modify or postpone a scheduled Centre meet due to prevailing weather shall be made no sooner than 30 minutes after the official starting time (i.e., 8:15am for a morning meet or 5:15pm for a twilight meet) at a meeting attended by the Arena Manager, Centre President and a minimum of three members of the Centre Executive and three Club Managers.

If significant rain has fallen overnight or in the lead up to competition, the track and field will be inspected prior to competition commencement to ensure it is safe.

In the case of a thunderstorm, if the time between the lightning flash and rumble of thunder is 30 seconds or less. All individuals will be instructed to take appropriate shelter and events will be postponed or cancelled. Competition will not resume until at least 30 minutes after the last sound of thunder or flash of lightning

#### Extreme Heat

Consideration will be given to postponing or cancelling events if the ambient temperature is expected to be above  $40^{\circ}$ C for an extended period of time during the competition period.



#### Choose Salt Property for Unrivalled Property Management

- We only employ highly experienced Senior Property Managers to manage your investment
- End-to-end management with one point of contact
- Residential, Commercial, Strata and Property Management Specialists
- We provide a strong market presence and maximum exposure for your property

SALES AND LEASING TEAM

757 Canning Highway, Applecross | 08 9316 3911 reception@saltproperty.com.au | www.saltproperty.com.au



#### **Club Rosters & Site Management**

#### **Equipment and Club Rosters**

Parents on roster are critical for the successful running of our competitions.

All parents will receive a roster of duties from their respective club.

Setting up and starting on time ensures we finish as scheduled. When on roster please:

	Morning Meet	Twilight Meet
Arrive and sign in by	7:30am	4:30pm
Complete equipment set up by	7:45am	4:45pm
Start events at	7:45am	4:45pm

Signing in when on roster ensures that you are covered by Athletics West insurance in the event of an incident. Each Club will display a Sign In Sheet for those on roster outside our Canteen serving hatch.

Each club is allocated specified sites as their primary roster duty and are responsible for ensuring the efficient running of these sites for the duration of the season. Club members will be responsible for setting up and putting away all equipment and shade tents by the allocated times at these sites.

The athletics roster system is dependent on many volunteers doing their part. Each club will allocate their rosters to the parents of the club. If a family fails to participate by not completing their rostered duty, they will be given a warning by the Club Manager. Further missing a duty roster may result in athletes being not allowed to compete.

We only ask parents to help us and our children in the same way that we help you and your children.

#### Site Management

Sites are controlled by a nominated key official. They will provide all parents on roster on that site with direction to ensure the site is run safely and efficiently.


There are files for each site which need to be collected by the key official from the sign-in desk and taken to each site for recording. These files are to be returned to the sign-in desk at the completion of competition for results to be entered into Results HQ.

For field events if an athlete turns up late and the athletes name has been called in the first round, the athlete shall forfeit the right to participate in that round. In general, events are not to be held up for athletes that are late. In the case where an athlete is late due to circumstances beyond their control, the Key Official may exercise flexibility.

On completion of a track event, athletes must report to the recording table to have their results recorded. Failure to have a result recorded will result in no points being awarded. Recorders for walk events may record competitors finishing position and allow competitors to proceed to their next event prior to recording the finishing time.

We have an Arena Manager, an Assistant Arena Manager and an Assistant Field Manager who can assist with queries or problems during the Program.

The Technical Manager can help with all requests and information in relation to the Melville Little Athletics equipment and is generally located in the equipment shed area at the commencement and completion of competition. Please inform them of any problems with equipment when returning it.



#### **Rules for Melville Competition**

All events are conducted in accordance with the rules as set by Athletics West or as determined by the Melville Centre Executive. Athletics West rules are available on the website <a href="www.athleticswest.com.au">www.athleticswest.com.au</a> under Athletics West>About>Policies & Reports.

MAC specific rules are listed in this book under Competition Standards.

#### Arena Access

The centre of the arena must be left clear for field events. All adults and children, other than officials and competing athletes, must avoid this area. Athletes are to walk around the active section of the straight track and not cut across to enter the centre of the arena.

The Centre encourages support of the athletes but this must be done in a safe area clear of the arena, the track finish line and recording areas. Breach of this policy will be considered a breach of the spectator Code of Conduct and may result in a ban from competition.

Athletes with disabilities that require specific parental supervision will be required to notify the Arena Manager through their Club Manager, to obtain an exemption to this policy.

#### Uniform

The Athletics West Rules of Competition state:

- If manufacturer's logos are present on the uniform, the logo must not exceed 7cm x 5cm (approximate size of a matchbox).
- Athletes may wear a second top underneath their approved uniform top. If worn, the
  top must be plain and the same colour as the predominant colour of the approved
  uniform top, or white
- Athletes may wear leggings of any length except in Walking events. If worn they shall be the same colour as approved uniform short colour, or predominately black
- If an athlete is to wear compression shorts as an outer garment only, then they must be the same colour as the approved centre shorts colour or predominately black.
- Athletes may wear a second pair of shorts (e.g., compression shorts) underneath their approved uniform shorts. If worn, they must be the same colour as the approved uniform shorts colour, predominately black, or skin colour.
- Compression shorts that have branding on the waist like, e.g., Nike Pro, will be accepted
- For Walking events, short length must finish at least 5cm above the knee

#### Club Uniform

Each competitor must be attired in the correct club uniform from the commencement of the season. Please securely fasten all numbers and tags (sewn, hand tacked or pinned).



Registration number is placed centre front of the uniform top with the athlete's name printed in the space provided. Age tags on the left-hand shoulder of the uniform top.

An athlete will be initially cautioned and on additional occasions suspended from competition if they are out of uniform.

#### Centre Uniforms

Centre uniforms are to be worn at all meets conducted by AW.

The Melville Centre uniform consists of:

- Orange & black top with Tiger Motif.
- Plain black shorts, briefs, or cycle shorts.
- The age group and registration number must be transferred onto this top in the same positions.
- Centre singlets may be purchased from the Championships & Officials Manager.

#### Footwear, Shoes and Spikes

The Athletics West Rules of Competition state:

- Appropriate footwear is compulsory for all athletes in all events.
- No athlete may wear football boots or cleats in any event.
- Athletes in the U6 U10 age group may not wear spike shoes.
- Athletes in the U11 U12 age group may wear spike shoes in events run entirely in lanes, long jump, triple jump, high jump and javelin.
- Athletes in the U13 U17 age groups may wear spike shoes in all track events except walks. Spike shoes may also be worn for long jump, triple jump, high jump and javelin.
- Spike shoes cannot be worn outside the defined "Field of Play" unless all spikes are suitably covered.

Please see the Rules of Competition for further details on the Athletics West website.

#### Melville Athletics Centre Code of Safety for the Wearing of Spiked Shoes

**Track** - Shoes capable of taking spikes may be put on at the starting end of the track just prior to competition and must be removed at the end of the race prior to leaving the lane.

**Field** - Shoes capable of taking spikes may be put on at the start of the event, and must be removed at the completion of the event before leaving the field site.

Shoes capable of taking spikes may not be worn outside these rules at any time.

Spiked shoes should be carried with spikes facing each other to prevent accidental injury. Any athlete who does not exercise care when using or carrying spikes may be disqualified from the wearing of spiked shoes for the remainder of the competition, or if it occurs on more than one occasion then for the rest of the season. Flagrant disregard for this rule may result in the barring of an athlete from all Melville competitions.

#### Coaching on Sites

Coaching and encouragement of athletes during competition at all MAC controlled events is allowed, as long as it does not interfere with the efficient running of the event and coaches remain outside the arena. Competitors should not leave the competition area to receive coaching. Negative feedback or comments towards any competitor will not be tolerated and will be considered a breach of the Code of Conduct.

At Athletics West controlled events, coaches and parents are not allowed into the competition arena. All communication between athlete and coach/parent must be through natural means. Athletes may communicate via signals or talking to parents or coaches but may not leave the immediate area nor disrupt the competition to seek advice.

#### **Centre Championships**

To be eligible to compete at the Centre Championships, U6 – U12 athletes must have competed at the event a minimum of three times and U13-U17 must have competed at the event at least twice during season. If an event is cancelled twice during the season beyond the control of the athlete, then committee discretion for purposes of eligibility to compete at Centre Championships will be used.

#### **Athletes Visiting from Other Centres**

Registered athletes from other Centres are welcome at Melville. Visitors should provide their personal best performances to the Executive Officer at least one week prior to the competition day. Failure to do so will mean that the athlete will not be registered for the event and may not be allowed to compete.

Visitors are expected to provide officials to help on sites as required. Visiting athletes will not have their results published by Melville, however may request results be emailed on completion of the competition.

Visitors are not eligible to attend in Weeks 1-6, or at Centre Championships.

#### **Inter-Centre and State Competitions**

A number of Inter-centre Competitions are held throughout the season with further details available on the Athletics West website.

Please direct any enquiries about events to the Championships and Officials Manager.

A condition of nomination to these events is that a parent must be available for a roster. Failure to conduct a nominated roster may impact the athlete's eligibility to nominate for future events.

Nominations for Athletics West events before the closing date are either through Results HQ or the Events Page on AW website. Entries are the responsibility of individual athletes (with the exception of State Relays).

#### **State Combined Event Championships**

Date: Sat 3 & Sun 4 Dec 2022 Venue: Ern Clark Athletics Centre

**Uniform:** Melville Centre uniform with age tag and registration number.

This event is open to all athletes in the U11 – U17 age groups following self-nomination. U11 – U13 athletes compete in five events over one day, whilst U14-U17 athletes compete in seven events over two days. Event specifications and program details can be found on the AW website

Combined Events is a pentathlon/heptathlon competition where the athlete competes in all events involving both track and field for their age group. Points are allocated to each athlete for each event based on the performance and the athlete's points are totalled. Medals are presented to the first three placegetters in each age group.

U15 competitors who nominate may be considered to represent WA in the Interstate Teams Championship or other events as identified by Athletics West.

#### **State Relay Championships**

Date:Sat 4 Feb 2023Venue:WA Athletics Stadium

**Uniform:** Melville Centre uniform with age tag and registration number

Entry to the State Relays is through Centre selection and criteria found in our Centre Selection Criteria Policy.

<u>Track events</u> at the State Relay Championships are as follows:

4 x 100m (U9 to U17)

4 x 200m (U9 to U10)

4 x 400m (U11 to U17)

<u>Field Relay Events</u> are for U9 to U17 age groups. Teams shall comprise of either 2, 3 or 4 athletes to compete in the four events – which are determined by AW, from the following: triple jump, long jump, javelin, shot put and discus.

Each Centre is eligible to nominate one team (minimum of four, maximum of five participants) for the track events. For field events, one team of either two, three or four competitors is allowed. Athletes competing in track events are *not allowed* to compete in the field events.

#### **Little Athletics Zones Championships (Zone 1/South Metro)**

Date: Sat 25 & Sun 26 Feb 2023

Venue: TBC

Uniform: Melville Centre uniform with age tag and registration number

This is an inter-centre competition for Little Athletics U7 – U15 athletes. Entry will be via Results HQ with age based athlete entry limits. This is no longer an automatic qualifying event for State Championships. Athlete performances in U9 – U13 will be included in Centre rankings and will be counted as performances eligible to meet the Entry Standards for the State Junior Championships.

For U7-U8 athletes this will be their final competition for the summer and the top 3 placing athletes in each event will be awarded pennants.

#### State Track & Field Championships

**Date:** Fri 3 – Sun 5 Mar 2023 **Venue:** WA Athletic Stadium

**Uniform:** Melville Centre uniform with registration number

Entry is open to all LAs U13 - U17 & Seniors members.

There is no qualification criteria for members to enter this event.

This event is the qualification for the Australian Track & Field Championships to be held in March/April 2023.

The number of athletes in each event will determine if heats or straight finals are run. Gold, silver and bronze medals are presented to the top 3 placing athletes in all events.

#### State Junior Track & Field Championships

Date: Fri 17 – Sun 19 Mar 2023 Venue: WA Athletic Stadium

**Uniform:** Melville Centre uniform with age tag and registration number

Entry is open to LAs U9 - U13.

Athletes must qualify to enter through achieving the entry standard at their Little Athletics Centre or Zone Championships competition. Athletes who are ranked in the top 2 performances in the relevant event at their Centre are also eligible to enter.

#### **Australian Little Athletics Championships**

Australian Little Athletics Championships features two competitions; the Australian Teams Championships for U13 athletes and the Multi-Event Championships for U15 athletes. The competitions will take place in Melbourne from the 22-23 April 2023.

LAs U13 athletes must nominate to be considered for the state team with selection based on performances from either or both the State Championships or the State Junior Championships.

The top 3 LAs U15 nominated athletes at the State Combined Events Championships will be selected for the State Team.

#### **Winter Competition**

Athletes registered for the summer athletics season are automatically registered for the Winter season and may participate in the Winter Competition upon completing the Results HQ Winter nomination. Athletes compete in the Melville Roar singlet and age tags and numbers must be transferred to this.

Each event is organised and hosted by a Centre in conjunction with Athletics West. Further information can be found on the Athletics West website.

#### **Training**

Training is provided for Cross Country Running through the winter season. A training schedule will be provided close to the time and parents who are avid runners are requested to offer their support.

#### **Cross Country Runs**

Competition is held every second Saturday and located at venues spread around the metropolitan area. There is also the opportunity to participate in a run at country location.

#### Distances are:

- U7 U8 1000m
- U9 U10 1500m
- U11 U12 2000m
- U13 U17 3000m.

#### Road Walks

Competition is held on alternate Saturday to cross country runs in various locations. Races are held over 1000m for U9, 1500m for U10-U11 and 2000m for U12 to U17. Races are held in at various locations around the metropolitan area.

#### Winter State Championships

Cross country runs and road walks are held over their respective distances and conclude the winter competition.

Gold, silver and bronze medals are awarded to placegetters in each age group.

#### **Centre Awards and Criteria**

#### **Ribbon Achievements**

The Centre strongly encourages striving for personal achievement through the ribbon achievement system. Each athlete has the opportunity to earn either a green, red or blue ribbon according to their achievement in each event. The ribbon achievement levels are updated every 3-4 years and based on mean accumulated performance over previous years.

A ribbon of the corresponding colour can be achieved through the accumulation of a specific number of events as highlighted in the tables at the end of this book. For example, U7 Boys need 4 events in the green level to obtain a green ribbon, 5 events in the red level to obtain a red ribbon, and 6 events in the blue level to obtain a blue ribbon.

The ribbons are presented to athletes, through their clubs once a year at the completion of the season.

An athlete who achieves the blue level in a specific number of events, as detailed in the Achievement Ribbon Performance Levels at the back of this book will be presented a Gold Achievement Award at the end of year presentations. Centre Championship results are excluded from the ribbon achievement system.

#### **Centre Championships**

The final two weeks of normal competition are reserved for the Melville Centre Championships. In each age group for each event, the first three place getters will be awarded a medal. In addition, U6 to U12 athletes who achieve a Personal Best during the championships will receive a PB ribbon.

#### **Participation Medals**

U6, U7, U8 athletes who have participated for more than half the season will be presented with a participation medal at the end of year presentations. Athletes across all age groups who complete 100% of events will also be recognised.

#### **Age Group Champions**

Age Group Champions and Runner-Up are awarded each season based on accumulated points. Points are awarded for each event the athlete participates in during the Centre competition, excluding Championship weeks. These points are not visible to competitors.

#### **Perpetual Centre Awards**

Nominations for Centre Awards are voted on by the Executive Committee. Nominations are to be presented to the Executive Committee before the Christmas break for consideration early in the New Year.

**Personal Best Award:** The MG Bassett trophy will be presented to the athlete who achieves the greatest improvement in performances over the season through Personal Best improvements.

**Tom Wilson Award:** This award was introduced at the conclusion of the 2007/08 season by the Wilson family to honour the memory of their son Tom Wilson who was tragically taken from the MAC community. This award reflects Tom's fun-loving enthusiasm for running and being a happy participant no matter the result. The award goes to the athlete who is not necessarily the best athlete but is always happy to try their hardest and do it with a smile.

**Independent Little Athletes of the Year:** This award is presented to an U15 athlete that 'has the potential to go on and possibly become a State or National Champion Athlete.' The recipient will become the Centre's nominee to Athletics West. The Centre may nominate a maximum of one boy and one girl for this award.

**Centre Sportsmanship Award:** The Sportsmanship award is presented to an U15, U16 or U17 athlete who, in the opinion of the Executive Committee, best complies with the criteria for the Athletics West Doug Hancy Award. The recipient is considered to be a mentor for younger athletes and will become the Centre's nominee for this prestigious award. The nominee must meet the following criteria:

- Competes regularly in all events
- Assists at club and Centre level
- Is respected by other athletes, officials and parents
- Endeavours to uphold the Little Athletics Code of Conduct at all times
- Shows sportsmanship, courage and maintains an effort to do better
- Honest and friendly

The Centre may nominate a maximum of one boy and one girl for this award.

**Open Champion Club:** The Open Champion Club shield is presented to the club with the highest aggregate total of points score by all club athletes.

**Champion Club:** The Champion Club shield is presented to the club with the highest points, based on the total points scored by all its athletes, divided by the number of registered athletes in the club.

#### Athlete Service Awards

Melville presents service awards to athletes that have completed 5 year, 8 year and 11 years of service at the Centre. This award is presented in the season it is achieved.

An 8 year athlete service award is presented by Athletics West and awarded at the State Championships.

Club registrars and recorders are to ensure this information is forwarded to the Centre Executive Officer by mid-January each year.

#### **Volunteer Service Awards**

In recognition of volunteer support over many years, Athletics West presents the following awards:

- Service Awards-Officials: 3, 6, 10 and 20 year awards
- Centre Official, Administrator and Coach of the year award
- Honour, Merit and Distinguished Merit Awards
- Life Membership

Clubs must provide nominations to the MAC Executive Committee by last competition prior to Christmas mid-season break to ensure our volunteers are considered for these awards.

#### Winter Awards

Awards are derived from a placing based points system and calculated over the season performance.

**Cross Country:** Awards are presented to the Champion and Runner-up in the Junior (U7-U9), Intermediate (U10 – U12) and Senior Divisions (U13 – U17) for both boys and girls.

Road Walking: Awards are presented to the overall Champion and Runner-up.

Coach's Winter Award: A coach's award is presented to a winter athlete who shows dedication to the sport.

#### **Centre Captains**

The Executive Committee shall seek nominations from all interested athletes at the completion of their U16 year. From this the Committee shall appoint two Centre Captains for the following season to be the Centre representatives as required. The appointment of Centre Captains shall be announced at the first competition of the season.

#### Season Awards 2021-2022

#### **Champion Club**

2014/15	Leeming	2015/16	Palmyra/Bicton
2016/17	Brentwood	2017/18	Olympia
2018/19	Palmyra/Bicton	2019/20	Leeming
2020/21	Palmyra/Bicton	2021/22	Olympia

#### **Open Champion Club**

2014/15	Palmyra/Bicton	2015/16	Olympia
2016/17	Olympia	2017/18	Olympia
2018/19	Olympia	2019/20	Olympia
2020/21	Olympia	2021/22	Olympia

#### **Centre Sportsman Award**

2019/20	Taya Mascarenhas	OL	U15
2020/21	Caitlin Hodgkinson	BW	U17
2021/22	Olivia Sanderson	PB	U16

#### **Independent Little Athlete of the Year Nomination**

2018/19	Aedam Quinn	OL
2019/20	Jack Watters	PB
2020/21	Nick Davidson	OL
2021/22	Kaelan Adams	OL
	Xavier Bernard	PB

#### MB Bassett Award for most Personal Best Performances

2018/19	Chad Aziz	PB	34 season PBs
2019/20	Alexandra Pike	BW	34 season PBs
	Matilda Willis	PB	34 season PBs
2020/21	Alexandra Pike	BW	34 season PBs
2022/22	Olivia Sanderson	PB	31 season PBs

#### **Tom Wilson Award**

2011/12	Ben Shaw	BW	2012/13	Denzel Bourne	BW
2013/14	Sara Becker	BB	2014/15	Riley Innes	PB
2014/15	Riley Innes	PB	2015/16	Taylor James	OL
2016/17	Camryn Tidy	OL	2017/18	Cheryl Lim	PB
2018/19	Charlotte George	BW	2019/20	Emily Barlow	OL
2020/21	Otis Coad	PB	2021/22	Salah Salim	PB

#### Age Group Champions and Runner Ups 2021-2022

Girl		Club	Age	Boy		Club
Champion	Aaliyah Jones	OL	6	Champion	Cooper Singleton	LM
Runner-up	Mia Lujan Rocha	BW	6	Runner-up	Lalit Ram Kamma	BW
Champion	Jhacynta Sepi-Ulukita	РВ	7	Champion	James Groombridge	BW
Runner-up	Sienna Quainton	LM	7	Runner-up	Logan Hunt	LM
Champion	Emmerson Jones	OL	8	Champion	Austin Nadin	РВ
Runner-up	Arianne Nadin	РВ	8	Runner-up	Joseph Poels	РВ
Champion	Elizabeth Wong	BW	9	Champion	Liam Palmer	OL
Runner-up	Matilda Hall	OL	9	Runner-up	Kaden Ogle	LM
Champion	London Polak	OL	10	Champion	Freddie Miller	РВ
Runner-up	Billie Richardson	OL	10	Runner-up	Jake Stott	BW
Champion	Ivy Nadin	РВ	11	Champion	Noah Hunt	РВ
Runner-up	Maya Hall	OL	11	Runner-up	Christian Singleton	LM
Champion	Emily Johnstone	OL	12	Champion	Griffin Angelatos	BW
Runner-up	Alex Kate Bortolotti	OL	12	Runner-up	Henry Miller	РВ
Champion	Chelsea Smith	РВ	13	Champion	Bailey Riemann	РВ
Runner-up	Olivia Keady	РВ	13	Runner-up	Cayden Whangapirita	РВ
Champion	Sanji Kandaswamy	LM	14	Champion	Max Buiks	РВ
Runner-up	Alexandra Pike	BW	14	Runner-up	Chase Taylor	OL
Champion	Kaelan Adams	OL	15	Champion	Ashwin Jose	LM
Runner-up	Sophie Corrie	РВ	15	Runner-up	Cameron Schirmer	РВ
Champion	Olivia Sanderson	РВ	16	Champion	Jed Miller	OL
Runner-up	Ayla Keady	РВ	16	Runner-up	Nicholas Davidson	OL
Champion	Summer Greenway	BW	17	Champion	Xavier Miller	BW
Runner-up	Crystal Cowin	РВ	17	Runner-up	Chad Aziz	LM

#### Participation medal - 100 % event completion - 2021/22

		Age	Club	Number of Events
Adelaide	Tan	6	LM	48
Cooper	Singleton	6	LM	48
Lalit Ram	Kamma	6	LM	48
Eden	Fidzewicz	7	PB	54
Jhacynta	Sepi-Ulukita	7	PB	54
Logan	Hunt	7	LM	54
Cruz	Ogle	7	LM	54
Samuel	Stibbs	7	BW	54
Emmerson	Jones	8	OL	54
Valencia	Sceats	8	OL	54
Arianne	Nadin	8	PB	54
Oakley	Arangio	8	OL	54
Elliott	Tan	8	LM	54
Austin	Nadin	8	PB	54
Beau	Smith	8	LM	54
Stefano	Diamond	8	BW	54
Alfie	Gray	9	PB	72
Liam	Palmer	9	OL	72
Jackson	Kennedy	9	OL	72
Riya	Krishnan	10	BW	72
Jake	Stott	10	BW	72
Freddie	Miller	10	PB	72
Emily	Johnstone	12	OL	78
Griffin	Angelatos	12	BW	78
Olivia	Keady	13	PB	84

#### Gold Achievement Award Recipients 2021/22

		Age	Club
Siobhan	McCarthy	6	BW
James	Groombridge	7	BW
Liam	Palmer	9	OL

#### Service Awards 2021/22

#### 5 Year

First name	Surname	Club	First name	Surname	Club
Callum	Charsley	LM	Gabrielle	Pike	BW
Owen	Charsley	LM	Indi	Smith	OL
Chloe	Dartnall	OL	Kendra	Smith	PB
Emily	Dixon Rainnie	PB	Zeva	Smith	PB
Daniel	Ford	LM	Jake	Stott	BW
Charli	Goddard	PB	Olivia	Stott	BW
Maya	Hall	OL	Kobe	Taylor	OL
Noah	Janes	PB	Lucas	Trim	OL
Charlene	Lim	PB	Cayden	Whangapirita	PB
Xavier	Miller	BW	Alexander	Wilson	PB
lvy	Nadin	PB	Joshua	Wilson	PB
Ashton	Nichols	LM	Luke	Wilson	PB
Grace	Nichols	LM			

#### 8 Year Awards

First name	Surname	Club	First name	Surname	Club
Xavier	Bernard	PB	Alexandra	Pike	BW
Alexander	Dempsey	BW	Ava	Watters	PB
Tahlia	Kitson	OL	Jack	Watters	PB
Ava	Nadin	PB			

Melville Athlete Life Membership

northio / tanoto =no moniporonip							
First name	Surname	Club					
None Awarded							



### Choose Salt Property for Unrivalled Commercial and Sales Management

- We have a genuine, dedicated Commercial Property Sales and Management team.
- Our experienced team sell, lease and manage Retail, Commercial and Industrial properties throughout the Perth metropolitan area.
- We place only fully qualified tenants in your valued asset.
- We create an advertising campaign to suit the property, conduct all leasing inspections, provide regular feedback, and negotiate with the tenant to get the best possible outcome.
- We have a strong leasing history.
- We work as a team. No property is too big or too small.

SALES AND LEASING TEAM

757 Canning Highway, Applecross | 08 9316 3911 reception@saltproperty.com.au | www.saltproperty.com.au



#### Season Results 2021-2022

#### **Season Best Performances**

Achieved at Len Shearer during the season, including Centre Championships.  $\mathsf{R}-\mathsf{denote}\;\mathsf{RECORD}$ 

BOYS				GIRLS				
70m				AGE	70m			
Cooper	Singleton	LM	13.41	6	Aaliyah	Jones	OL	14.41
Logan	Hunt	LM	12.44	7	Jhacynta	Sepi-Ulukita	PB	12.52
Archer	Weston	OL	12.12	8	Savannah	Kimov	OL	12.71
Liam	Palmer	OL	10.37	9	Elizabeth	Wong	BW	11.65
DeShawn	McCarthy	BW	10.30	10	London	Polak	OL	10.91
100m	Modulary		10.00	-10	100m	1 Glait		10.01
Cooper	Singleton	LM	19.77	6	Aaliyah	Jones	OL	19.17R
Logan	Hunt	LM	17.98	7	Jhacynta	Sepi-Ulukita	РВ	17.57
Archer	Weston	OL	17.65	8	Kayley	Lassig	OL	17.47
Liam	Palmer	OL	14.80	9	Elizabeth	Wong	BW	16.85
DeShawn	McCarthy	BW	14.69	10	London	Polak	OL	15.31
Bless	Jo	BW	13.95	11	Ellie	Ross	PB	15.63
Luke	Wilson	PB	14.34	12	Lolani	Hatch	PB	15.04
Bailey	Riemann	PB	13.54	13	Siyana	Bernard	PB	14.25
Joshua	Wilson	PB	12.70	14	Sanji	Kandaswamy		13.76
Ashwin	Jose	LM	11.97	15	Kaelan	Adams	OL	14.13
Luke	Torr	BW	12.52	16	Taya	Chambers	OL	13.64
Jack	Watters	PB	11.35R	17	Crystal	Cowin	PB	18.50
200m	· · · · · · · · · · · · · · · · · · ·		11.0011		200m	COMM		10.00
Cooper	Singleton	LM	43.34	6	Aaliyah	Jones	OL	42.66
James	Groombridge	BW	37.81	7	Jhacynta	Sepi-Ulukita	PB	37.63
Austin	Nadin	РВ	35.75	8	Emmerson	Jones	OL	36.81
Liam	Palmer	OL	32.04	9	Elizabeth	Wong	BW	35.16
DeShawn	McCarthy	BW	32.01	10	Billie	Richardson	OL	32.39
Jaydon	Anthony	LM	29.98	11	Shiloh	White	РВ	32.75
Luke	Wilson	РВ	29.63	12	Alex	Bortolotti	РВ	30.84
Ashton	Nichols	LM	27.68	13	Chelsea	Smith	PB	28.67
Joshua	Wilson	РВ	26.20	14	Xanthe	Evans	PB	28.08
Ashwin	Jose	LM	25.83	15	Kaelan	Adams	OL	28.67
Nicholas	Davidson	OL	26.77	16	Taya	Chambers	OL	28.02
Jack	Watters	PB	23.61R	17				
300m					300m			
James	Groombridge	BW	1:01.85	7	Jhacynta	Sepi-Ulukita	РВ	59.92R
400m					400m			
Andrew	Goddard	OL	1:14.21	9	Chelsea	Dobson	PB	1:26.12
Makai	Holmes	LM	1:11.14	10	Billie	Richardson	OL	1:13.38
Jaydon	Anthony	LM	1:06.94	11	Sophie	Evans	OL	1:16.25
Joshua	Goddard	OL	1:06.63	12	Alex	Bortolotti	PB	1:11.63
Ashton	Nichols	LM	1:01.90	13	Megane	Bambou	LM	1:07.39
Max	Buiks	PB	1:01.20	14	Xanthe	Evans	PB	1:01.20
Ashwin	Jose	LM	55.55	15	Kaelan	Adams	OL	1:03.37

BOYS				GIRLS				
Nicholas	Davidson	OL	1:00.32	16	Matilda	Willis	РВ	1:04.66
Xavier	Miller	BW	55.91	17	Summer	Greenway	BW	1:32.36
500m					500m			
Austin 800m	Nadin	РВ	1:51.41	8	Emmerson 800m	Jones	OL	1:46.19
Andrew	Goddard	OL	2:44.66	9	Emerson	Taylor	OL	3:18.21
Freddie	Miller	РВ	2:42.73	10	Billie	Richardson	OL	2:45.95
Jaydon	Anthony	LM	2:30.95	11	Sophie	Evans	OL	3:00.86
Joshua	Goddard	OL	2:40.74	12	Alex	Bortolotti	PB	2:53.87
James	Artemis	LM	2:22.08	13	Chloe	Dartnall	OL	2:34.52
Max	Buiks	PB	2:18.01	14	Chilli	Sumpter	OL	2:40.12
Ashwin	Jose	LM	2:12.16	15	Kaelan	Adams	OL	2:39.53
Lucas	Trim	OL	2:18.01	16	Amber	Richards	LM	2:59.95
Chad	Aziz	LM	2:24.28	17	Summer	Greenway	BW	3:34.78
1500m					1500m			
Jaydon	Anthony	LM	5:26.17	11	Sophie	Evans	OL	6:12.24
Joshua	Goddard	OL	5:36.06	12	Heidi	Palmer	OL	5:58.25
James	Artemis	LM	5:10.95	13	Megane	Bambou	LM	5:31.92
Max	Buiks	PB	4:49.88	14	Chilli	Sumpter	OL	5:54.23
Ashwin	Jose	LM	4:48.00	15	Sophie	Corrie	PB	6:08.39
Lucas	Trim	OL	4:47.00	16	Amber	Richards	LM	6:36.57
Chad	Aziz	LM	5:00.94	17	Summer	Greenway	BW	7:28.36
60m Hurdle	es				60m Hurdle	S		
Cooper	Singleton	LM	1308	6	Siobhan	McCarthy	BW	13.47
Logan	Hunt	LM	11.73	7	Sienna	Quainton	LM	11.76R
Archer	Weston	OL	13.00	8	Arianne	Nadin	PB	12.80
Wesley	Kay	LM	11.13	9	Elizabeth	Wong	BW	12.29
DeShawn	McCarthy	BW	11.73	10	Billie	Richardson	OL	12.09
80m Hurdle					80m Hurdle			
Xavier	Fawcett	OL	14.40	11	Charlene	Lim	PB	16.68
Luke	Wilson	PB	15.15	12	Alex	Bortolotti	OL	14.43R
Bailey	Riemann	PB	14.60	13	Chelsea	Smith	LM	14.81
				14	Sanji	Kandaswamy	OL	15.00
90m Hurdle					90m Hurdle	S		
Alexander	Dewar	OL	15.15	14				
				15	Kaelan	Adams	OL	15.36
400 11 1				16	Taya	Chambers	LM	15.66
100m Hurd		DD	40.00	45	100m Hurdl	es		
Camerson		PB	16.29	15	C	0	D\4/	22.24
Jed	Miller	OL	18.12	16/17	Summer	Greenway	BW	22.24
110m Hurd Jack	les Watters	PB	14 660	17				
Jack 200m Hurd		PB	14.66R	17	200m Hurdle	25		
	Riemann	PB	31.36	13	Chelsea	es Smith	LM	33.39
Bailey Alexander		OL	30.20	13	Cneisea Sanji	Smith Kandaswamy		33.39
300m Hurd		OL	30.20	14	300m Hurdle		LIVI	32.23
Ashwin	Jose	LM	49.63	15	Kaelan	es Adams	OL	49.39R
Jed	Miller	OL	51.08	16	Taya	Chambers	LM	49.39K 51.49
Jeu	WIIIIEI	OL	51.08	10	iaya	Chambers	LIVI	31.49

BOYS					GIRLS			
Jack	Watters	РВ	41.30R	17	Summer	Greenway	BW	1:05.31
700m Walk	<				700m Walk	,		
Wesley	Kay	LM	4:32.45	9	Matilda	Hall	OL	5:26.41
1100m Wa	1100m Walk					(		
Owen	O'Flaherty	OL	7:01.07	10	Scarlet	Sceats	OL	7:35.85
Michael	Annetts	OL	6:59.69	11	Emily	Dixon Rainnie	PM	7:50.61
1500m Wa	lk				1500m Walk	(		
Noah	Janes	PB	9:36.41	12	Eva	Jarvis	BW	10:17.43
Angus	McArthur	LM	10:54.72	13	Chelsea	Smith	PB	9:36.46
Max	Buiks	PB	8:52.45	14	Hayden	Gore	PB	10:46.22
Xavier	Bernard	PB	7:35.68	15	Sophie	Corrie	PB	11:22.92
				16	Ayla	Keady	PB	11:17.44
				17	Summer	Greenway	BW	12:33.38
High Jump					High Jump			
Wesley	Kay	LM	1.22R	9	Elizabeth	Wong	BW	1.03
Leo	Bayliss	OL	1.20	10	London	Polak	OL	1.11
Xavier	Fawcett	OL	1.33	11	lvy	Nadin	PB	1.16
Oliver	Taylor	BW	1.45	12	Carys	Dewar	OL	1.30
Cayden	Whangapirita	РВ	1.42	13	Lilliana	Rodriguez- Dunstan	OL	1.39
Max	Buiks	PB	1.55	14	Sanji	Kandaswamy	LM	1.34
Cameron	Schirmer	PB	1.70	15	Sophie	Corrie	PB	1.40
Jed	Miller	OL	1.55	16	Taya	Chambers	LM	1.45
Chad	Aziz	LM	1.85R	17				
Long Jump					Long Jump			
Cooper	Singleton	LM	2.87R	6	Mia	Lujan Rocha	BW	2.61
Logan	Hunt	OL	3.30	7	Sienna	Quainton	LM	3.03
Archer	Weston	OL	3.52	8	Indy	Fearnall	BW	3.30
Liam	Palmer	OL	4.12	9	Elizabeth	Wong	BW	3.86
DeShawn	McCarthy	BW	3.97	10	London	Polak	OL	4.08
Owen	Charsley	LM	4.43	11	lvy	Nadin	PB	3.75
Luke	Wilson	РВ	4.55	12	Carys	Dewar	OL	4.04
Ashton	Nichols	LM	4.90	13	Macey	McDougall	PB	4.66
William	Ivancich	PB	5.17	14	Sanji	Kandaswamy	LM	4.89
Cameron	Schirmer	PB	5.38	15	Kaelan	Adams	OL	4.77
Luke	Torr	BW	5.77	16	Taya	Chambers	LM	5.03
Xavier	Miller	BW	6.61	17	Summer	Greenway	BW	3.76

BOYS					GIRLS				
Triple Jum	D				Triple Jump	)			
Christian	Singleton	LM	9.20	11	lvy	Nadin	РВ	8.06	
Luke	Wilson	РВ	9.33	12	Lolani	Hatch	ΡВ	8.62	
Cayden	Whangapirita	РВ	10.33	13	Chelsea	Smith	РВ	9.38	
Max	Buiks	PB	10.85	14	Sanji	Kandaswamy		9.73	
Cameron	Schirmer	PB	11.70	15	Kaelan	Adams	OL	10.25	
Jed	Miller	OL	10.11	16	Taya	Chambers	LM	10.31	
Xavier	Miller	BW	13.12R	17	Summer	Greenway	BW	8.17	
Vortex/Turl			.0		Vortex/Turbo/Javelin				
Cooper	Singleton	LM	20.96R	6	Mia	Lujan Rocha	BW	12.14R	
James	Groombridge	BW	24.05	7	Jhacynta	Sepi-Ulukita	ΡВ	13.93	
Austin	Nadin	РВ	17.55	8	Kayley	Lassig	OL	11.35	
Kaden	Ogle	LM	28.57R	9	Loxley	Polak	OL	11.48	
Leo	Bayliss	OL	24.25	10	London	Polak	OL	17.85	
Damon	Stokes	PB	21.57	11	Gabrielle	Pike	BW	15.16	
Joshua	Goddard	OL	24.11	12	Emily	Johnstone	OL	26.54	
Alexander		LM	39.50	13	Layla	Goddard	PB	24.93	
Мах	Buiks	PB	27.96	14	Trinity	Gardiner	BW	21.61	
Cameron	Schirmer	PB	37.49	15	Emma	Kempson	LM	41.28R	
Nicholas	Davidson	OL	26.90	16	Amber	Richards	LM	37.49	
Chad	Aziz	LM	43.26	17	Summer	Greenway	BW	13.02	
Discus	7 1212	LIVI	40.20	- ' '	Discus	Cicciway		10.02	
Jack	Lassig	OL	9.45	6	Siobhan	McCarthy	BW	11.36R	
James	Groombridge	BW	14.40	7	Jhacynta	Sepi-Ulukita	PB	12.05	
Blessed	Matemera	OL	13.69	8	Arianne	Nadin	PB	11.39	
Kaden	Ogle	LM	25.01	9	Matilda	Halli	OL	12.55	
Leo	Bayliss	OL	20.74	10	London	Polak	OL	17.15	
Christian	Singleton	LM	26.15	11	Layla	Rush	OL	18.89	
Griffin	Angelatos	BW	25.96	12	Emily	Johnstone	OL	21.67	
Bailey	Riemann	PB	27.88	13	Zeva	Smith	PB	20.80	
Max	Buiks	PB	25.83	14	Xanthe	Evans	PB	19.28	
Cameron	Schirmer	PB	36.44	15	Emma	Kempson	LM	33.83	
Nicholas	Davidson	OL	45.90	16	Tahlia	Kitson	OL	31.08	
Xavier	Miller	BW	40.86R	17	Summer	Greenway	BW	16.34	
Shot Put	TVIIII OI		10.0011		Shot Put	Groomay		10.01	
Cooper	Singleton	LM	4.66R	6	Siobhan	McCarthy	BW	4.77R	
James	Groombridge	BW	5.92R	7	Sofia	Danisikova	OL	3.99	
Austin	Nadin	PB	5.12	8	Emily	Lucas	LM	5.23	
Kaden	Ogle	LM	8.06	9	Elizabeth	Wong	OL	4.92	
Samuel	Lucas	LM	7.16	10	London	Polak	OL	6.92	
Owen	Charsley	LM	8.35	11	Gabrielle	Pike	BW	7.56	
Oliver	Taylor	BW	10.01	12	Emily	Johnstone	OL	8.01	
Alexander	•	LM	9.78	13	Caitlyn	Trim	OL	9.07	
Max	Buiks	PB	10.21	14	Sanji	Kandaswamy		7.72	
Cameron	Schirmer	PB	12.75	15	Tahlia	Kitson	OL	10.50	
Nicholas	Davidson	OL	14.97	16	Tahlia	Kitson	OL	10.81	
Xavier	Miller	BW	11.57	17	Crystal	Cowin	PB	8.63	
					,				

#### **State Relay Championships Results 2021/22**

State Track Relay Championships Results

BOYS		<u> </u>	GIRLS		
4 x 100		Time	4 x 100		Time
U9	BRONZE	1:02.82	U9	6 <sup>th</sup>	1:05.92
U10	7 <sup>th</sup>	1:00.70	U10	SILVER	1:00.98
U11	BRONZE	55.42	U11	-	-
U12	7 <sup>th</sup>	57.85	U12	-	-
U13	6 <sup>th</sup>	54.92	U13	4 <sup>th</sup>	54.14
U14	BRONZE	50.69	U14	6 <sup>th</sup>	53.13
U15	Χ	Χ	U15	X	X
U16/17	X	X	U16/17	6 <sup>th</sup>	52.26
4 x 200m			4 x 200m		
U9	GOLD	2:13.35	U9	11 <sup>th</sup>	2:28.52
U10	10 <sup>th</sup>	2:10.55	U10	SILVER	2:10.14
4 x 400m			4 x 400m		
U11	SILVER	4:30.85	U11	11 <sup>th</sup>	5:15.15
U12	7 <sup>th</sup>	4:46.49	U12	7 <sup>th</sup>	4:48.51
U13	4 <sup>th</sup>	4:22.05	U13	BRONZE	4:25.19
U14	BRONZE	4:07.17	U14	GOLD	4:15.22
U15	X	X	U15	X	X
U16/17	Χ	Χ	U16/17	7 <sup>th</sup>	4:19.35

State Field Relay Championships Results

BOYS	Result	Points	GIRLS	Result	Points
U9	7 <sup>th</sup>	639	U9	13 <sup>th</sup>	272
U10	6 <sup>th</sup>	918	U10	6 <sup>th</sup>	676
U11	7 <sup>th</sup>	1074	U11	8 <sup>th</sup>	1087
U12	8 <sup>th</sup>	961	U12	15 <sup>th</sup>	503
U13	8 <sup>th</sup>	1296	U13	6 <sup>th</sup>	1680
U14	Χ	Χ	U14	11 <sup>th</sup>	2083
U15	9 <sup>th</sup>	1244	U15	6 <sup>th</sup>	1680
U16/17	Χ	Χ	U16/17	BRONZE	2240

- Team did not progress to the final
- X Team not entered

#### **State Combined Events Championships 2021/22**

In January 2022 14 Melville Roar athletes represented the Centre in the Combined Events Championships.

Name	Age	Place	Points	Name	Age	Place	Points
Bless Jo	11B	16	540	Max Buiks	14B	5	2456
Alex Kate Bortolotti	12G	12	1599	Alexander Dewar	14B	DNF	
Carys Dewar	12G	18	1276	Cameron Schirmer	15B	BRONZE	3587
Annabella Tan	12G	19	1271	Olivia Sanderson	16G	6	2626
Rebecca Schirmer	12G	25	731	Chad Aziz	17B	5	3884
Griffin Angelatos	12B	14	826	Xavier Miller	17B	7	3425
Sterling Slyth	12B	15	802				
Noah Janes	12B	16	780				

# State Track & Field Championships 2021/22

Age	Athlete		Event	Age	Athlete		Event
GOLD - I	Boys			GOLD	- Girls		
9	Andrew	Goddard	800m	10	Emily	Barlow	100mAmb
9	Kaden	Ogle	Shot Put	10	Emily	Barlow	Disc Amb
9	Kaden	Ogle	Turbo Jav	10	London	Polak	LJ
9	Liam	Palmer	70m	12	Emily	Johnstone	Javelin
9	Liam	Palmer	LJ	14	Xanthe	Evans	400m
11	Jaydon	Anthony	800m	15	Emma	Kempson	Discus
11	Jaydon	Anthony	1500m	15	Emma	Kempson	Javelin
14	Max	Buiks	1500m	16	Matilda	Willis	400m
14	Max	Buiks	1500m W				
16	Nicolas	Davidson	Shot Put				
17	Jack	Watters	100m				
17	Kye	Brindle	TJ				
SILVER	– Boys			SILVE	R - Girls		
9	Kaden	Ogle	Discus	10	Billie	Richardson	400m
9	Wesley	Kay	60m H	14	Saumia	Panchalingam	400m
9	Wesley	Kay	HJ	15	Ava	Watters	Shot Put
9	Wesley	Kay	LJ	15	Emma	Kempson	Shot Put
13	Alexander	Kay	Shot Put	16	Amber	Richards	Javelin
13	James	Artemis	800m				
13	James	Artemis	1500m				
14	Max	Buiks	800m				
15	Cameron	Schirmer	HJ				
15	Jose	Aswin	400m				
16	Xavier	Bernard	1500m W				
16	Lucas	Trim	1500m				
17	Kye	Brindle	LJ				
BRONZE	E – Boys			BRON	ZE - Girls		
9	Liam	Palmer	200m	10	Billie	Richardson	70m
13	Bailey	Riemann	200m	12	Carys	Dewar	HJ
14	Lachlan	Angelatos	1500m	13	Chelsea	Smith	200m H
15	Cameron	Schirmer	Javelin	15	Kaelan	Adams	90m H
15	Jose	Ashwin	800m	15	Kaelan	Adams	300m H
17	Chad	Aziz	HJ	16	Olivia	Sanderson	HJ
17	Xavier	Miller	LJ	 			

## 2022 Coles Australian Little Athletics Championships

Congratulations to the following Melville athletes on their selection for the WA Little Athletics State Team. The Championships were held at Lakeside Stadium, Melbourne on the 23<sup>rd</sup> and 24<sup>th</sup> April 2022.

U13 Boys: James Artemis, Alexander Kay

U15 Boys: Cameron Schirmer

## 2022 State Championships Winter

Age	Athlete		Event	Age	Athlete		Event
GOLD -	Boys			GOLD	- Girls		
12	Noah	Janes	2000m W	8	Emerson	Jones	1000m CC
14	Max	Buiks	3000m CC				
SILVER	– Boys			SILVE	R - Girls		
7	James	Groombridge	1000m CC	10	Billie	Richardson	1500m CC
9	Andrew	Goddard	1500m CC				
12	Joshua	Goddard	2000m CC				
15	Xavier	Bernard	2000m W				
BRONZE	E - Boys			BRON	IZE - Girls		
9	Alfie	Gray	1500m CC				
9	Wesley	Kay	1000m W				

As a result of the Winter Manager position becoming vacant MAC Winter Awards were not distributed this season.

# **Centre Records**

Records achieved in a competition at Melville Little Athletics Centre by a Melville athlete.

### Note:

- 1. Timing gates were purchased and introduced in 2006/07 season. Centre records that have been broken using electronic timing since are indicated with an (e).
- 2. Only records for current events are shown.
- 3. Records broken in 2021/22 are bold.

AT	Attadale	MT	Mount Pleasant	BB	Bateman/Bullcreek
OL	Olympia	BW	Brentwood	RM	Rossmoyne
LM	Leeming	CW	Carawatha/Willagee	MW	Melway/Winthrop
ARD	Ardross	COO	Coolbellup	HL	Hilton
LYN	Lynwood	SP	Spearwood	KIT	Kitchener
KD	Kardinya	PB	Palmyra/Bicton	BTM	Bateman

Age         Year         Name         Club         Result         Year         Name         Club         Result           50m         1996         B Abel         LM         8.7         2009         H Sullivan         LM         8.78 (e)           70m         C Reeves         PB         8.94(e)         70m         V <th>BOY</th> <th>S</th> <th></th> <th></th> <th></th> <th>GIRLS</th> <th></th> <th></th> <th></th>	BOY	S				GIRLS			
U7         1996         B Abel 2007         LM         8.78 (e)           2007         C Reeves         PB         8.94(e)           70m         70m           U6         2019         K Ogle         LM         13.37(e)         2017         M Hall         OL         13.87(e)           U7         2007         C Reeves         PB         12.12(e)         2009         H Sullivan         LM         12.25(e)           U8         1981         N Mansfield         MW         10.6         1992         J Hofsink         AT         11.2           U9         2007         L McDermott         PB         10.32(e)         1982         D Evans         OL         10.7           U10         1987         G Meadowcroft         OL         9.90         1992         A Harding         BB         10.10           100m         U6         19.17 (e)         10.0m         D         10.0m         D         10.0m         D         10.10         10.10         10.10         D         10.10         10.10         10.10         10.10         10.10         10.10         10.7         10.00         10.10         10.10         10.10         10.10	Age	Year	Name	Club	Result	Year	Name	Club	Result
2007   C Reeves   PB   8.94(e)   70m   70m	50m					50m			
70m           U6         2019         K Ogle         LM         13.37(e)         2017         M Hall         OL         13.87(e)           U7         2007         C Reeves         PB         12.12(e)         2009         H Sullivan         LM         12.25(e)           U8         1981         N Mansfield         MW         10.6         1992         J Hofsink         AT         11.2           U9         2007         L McDermott         PB         10.32(e)         1982         D Evans         OL         10.7           U10         1987         G Meadowcroft         OL         9.90         1992         A Harding         BB         10.10           100m         100m           U6         2019         E Hiemstra         PB         18.88(e)         2022         A Jones         OL         19.17 (e)           U7         2017         O Charsley         LM         17.21(e)         2012         M Kenny         PB         17.47(e)           U8         1972         M Bradley         RM         14.8         1971         J Richmond         AT         15.9           U9         1972         K Atkinson         CW	U7					2009	H Sullivan	LM	8.78 (e)
U6         2019         K Ogle         LM         13.37(e)         2017         M Hall         OL         13.87(e)           U7         2007         C Reeves         PB         12.12(e)         2009         H Sullivan         LM         12.25(e)           U8         1981         N Mansfield         MW         10.6         1992         J Hofsink         AT         11.2           U9         2007         L McDermott         PB         10.32(e)         1982         D Evans         OL         10.7           U10         1987         G Meadowcroft         OL         9.90         1992         A Harding         BB         10.10           100m         100m           U6         2019         E Hiemstra         PB         18.88(e)         2022         A Jones         OL         19.17 (e)           U7         2017         O Charsley         LM         17.21(e)         2012         M Kenny         PB         17.47(e)           U8         1972         M Bradley         RM         14.8         1971         J Richmond         AT         15.9           U9         1972         K Atkinson         CW         14.1         1975         C Smith<	70m	2007	C Reeves	PD	6.94(e)	70m			
U7   2007   C Reeves   PB   12.12(e)   2009   H Sullivan   LM   12.25(e)		2010	I/ Oalo	1.1.4	12.27(a)		Millell	OI	12.07(a)
U7         2007         C Reeves         PB         12.12(e)         2009         H Sullivan         LM         12.25(e)           U8         1981         N Mansfield         MW         10.6         1992         J Hofsink         AT         11.2           U9         2007         L McDermott         PB         10.32(e)         1982         D Evans         OL         10.7           U10         1987         G Meadowcroft         OL         9.90         1992         A Harding         BB         10.10           100m         100m           U6         2019         E Hiemstra         PB         18.88(e)         2022         A Jones         OL         19.17 (e)           U7         2017         O Charsley         LM         17.21(e)         2012         M Kenny         PB         17.47(e)           U8         1972         M Bradley         RM         14.8         1971         J Richmond         AT         15.9           U9         1972         K Atkinson         CW         14.1         1975         C Smith         PB         14.6           U10         1971         S Kinniment         BW         13.0         1992         A Harding	06	2019	K Ogle	LIVI	13.37(e)				` '
U8         1981         N Mansfield         MW         10.6         1992         J Hofsink         AT         11.2           U9         2007         L McDermott         PB         10.32(e)         1982         D Evans         OL         10.7           U10         1987         G Meadowcroft         OL         9.90         1992         A Harding         BB         10.10           100m         U6         2019         E Hiemstra         PB         18.88(e)         2022         A Jones         OL         19.17 (e)           U7         2017         O Charsley         LM         17.21(e)         2012         M Kenny         PB         17.47(e)           U8         1972         M Bradley         RM         14.8         1971         J Richmond         AT         15.9           U9         1972         K Atkinson         CW         14.1         1975         C Smith         PB         15.9           U9         1972         K Atkinson         CW         14.1         1975         C Smith         PB         14.6           U10         1971         S Kinniment         BW         13.0         1992         A Harding         BB         14.3	117	2007	C Booves	DD	12 12(a)		•		` '
U9         2007         L McDermott         PB         10.32(e)         1982         D Evans         OL         10.7           U10         1987         G Meadowcroft         OL         9.90         1992         A Harding         BB         10.10           100m         U0         2019         E Hiemstra         PB         18.88(e)         2022         A Jones         OL         19.17 (e)           U7         2017         O Charsley         LM         17.21(e)         2012         M Kenny         PB         17.47(e)           U8         1972         M Bradley         RM         14.8         1971         J Richmond         AT         15.9           U9         1972         K Atkinson         CW         14.1         1975         C Smith         PB         15.9           U9         1971         S Kinniment         BW         13.0         1992         A Harding         BB         14.6           U10         1971         S Kinniment         BW         13.0         1992         A Harding         BB         14.3           U11         1972         R McKinnon         MW         13.1         2013         N Darwin         BB         13.96(e) </td <td></td> <td></td> <td></td> <td></td> <td>` '</td> <td></td> <td></td> <td></td> <td>` ,</td>					` '				` ,
U10         1987         G Meadowcroft         OL         9.90         1992         A Harding         BB         10.10           100m									
100m									
U6         2019         E Hiemstra         PB         18.88(e)         2022         A Jones         OL         19.17 (e)           U7         2017         O Charsley         LM         17.21(e)         2012         M Kenny         PB         17.47(e)           U8         1972         M Bradley         RM         14.8         1971         J Richmond         AT         15.9           U9         1972         K Atkinson         CW         14.1         1975         C Smith         PB         14.6           U10         1971         S Kinniment         BW         13.0         1992         A Harding         BB         14.3           U11         1972         R McKinnon         MW         13.1         2013         N Darwin         BB         13.96(e)           U12         1978         F Martin         PB         12.5         1975         M Fowler         MW         12.9           U13         2013         J Gallaugher         OL         12.03(e)         1976         M Sands         ARD         12.6           U14         2014         J Gallaugher         OL         11.49(e)         1998         S Oksuz         BW         12.5 <td< td=""><td></td><td></td><td>G Meadowcron</td><td>OL</td><td>9.90</td><td></td><td>A Harding</td><td>DD</td><td>10.10</td></td<>			G Meadowcron	OL	9.90		A Harding	DD	10.10
U7         2017         O Charsley         LM         17.21(e)         2012         M Kenny         PB         17.47(e)           U8         1972         M Bradley         RM         14.8         1971         J Richmond         AT         15.9           U9         1972         K Atkinson         CW         14.1         1975         C Smith         PB         14.6           U10         1971         S Kinniment         BW         13.0         1992         A Harding         BB         14.3           U11         1972         R McKinnon         MW         13.1         2013         N Darwin         BB         13.96(e)           U12         1978         F Martin         PB         12.5         1975         M Fowler         MW         12.9           U13         2013         J Gallaugher         OL         12.03(e)         1976         M Sands         ARD         12.6           U14         2014         J Gallaugher         OL         11.49(e)         1998         S Oksuz         BW         12.5           U15         2013         L McDermott         PB         11.47(e)         1999         S Oksuz         BW         12.86(e) <t< td=""><td></td><td></td><td>E Hiometra</td><td>DR</td><td>19 99(0)</td><td></td><td>A longe</td><td>ΟI</td><td>10 17 (0)</td></t<>			E Hiometra	DR	19 99(0)		A longe	ΟI	10 17 (0)
U8       1972       M Bradley       RM       14.8       1971       J Richmond       AT       15.9         U9       1972       K Atkinson       CW       14.1       1975       C Smith       PB       14.6         U10       1971       S Kinniment       BW       13.0       1992       A Harding       BB       14.3         U11       1972       R McKinnon       MW       13.1       2013       N Darwin       BB       13.96(e)         U12       1978       F Martin       PB       12.5       1975       M Fowler       MW       12.9         U13       2013       J Gallaugher       OL       12.03(e)       1976       M Sands       ARD       12.6         U14       2014       J Gallaugher       OL       11.49(e)       1998       S Oksuz       BW       12.6         U15       2013       L McDermott       PB       11.47(e)       1999       S Oksuz       BW       12.5         U16       2001       M Dawson       BB       11.35(e)       2016       I Reeves       PB       12.73(e)         200m       1900       200m       200m       200m       200m					` '				` '
U9       1972       K Atkinson       CW       14.1       1975       C Smith       PB       15.9         U10       1971       S Kinniment       BW       13.0       1992       A Harding       BB       14.3         U11       1972       R McKinnon       MW       13.1       2013       N Darwin       BB       13.96(e)         U12       1978       F Martin       PB       12.5       1975       M Fowler       MW       12.9         U13       2013       J Gallaugher       OL       12.03(e)       1976       M Sands       ARD       12.6         U14       2014       J Gallaugher       OL       11.49(e)       1998       S Oksuz       BW       12.6         U15       2013       L McDermott       PB       11.47(e)       1999       S Oksuz       BW       12.5         U16       2001       M Dawson       BB       11.3       2016       I Reeves       PB       12.86(e)         U17       2021       Jack Watters       PB       11.35(e)       2017       I Reeves       PB       12.73(e)					` '		•		
U9       1972       K Atkinson       CW       14.1       1975       C Smith       PB       14.6         U10       1971       S Kinniment       BW       13.0       1992       A Harding       BB       14.3         U11       1972       R McKinnon       MW       13.1       2013       N Darwin       BB       13.96(e)         U12       1978       F Martin       PB       12.5       1975       M Fowler       MW       12.9         U13       2013       J Gallaugher       OL       12.03(e)       1976       M Sands       ARD       12.6         U14       2014       J Gallaugher       OL       11.49(e)       1998       S Oksuz       BW       12.6         U15       2013       L McDermott       PB       11.47(e)       1999       S Oksuz       BW       12.5         U16       2001       M Dawson       BB       11.3       2016       I Reeves       PB       12.86(e)         U17       2021       Jack Watters       PB       11.35(e)       2017       I Reeves       PB       12.73(e)	00	1372	W Dradicy	IXIVI	14.0				
U10       1971       S Kinniment       BW       13.0       1992       A Harding       BB       14.3         U11       1972       R McKinnon       MW       13.1       2013       N Darwin       BB       13.96(e)         U12       1978       F Martin       PB       12.5       1975       M Fowler       MW       12.9         U13       2013       J Gallaugher       OL       12.03(e)       1976       M Sands       ARD       12.6         U14       2014       J Gallaugher       OL       11.49(e)       1998       S Oksuz       BW       12.6         U15       2013       L McDermott       PB       11.47(e)       1999       S Oksuz       BW       12.5         U16       2001       M Dawson       BB       11.3       2016       I Reeves       PB       12.86(e)         U17       2021       Jack Watters       PB       11.35(e)       2017       I Reeves       PB       12.73(e)	110	1072	K Atkinson	CW	14 1				
U11       1972       R McKinnon       MW       13.1       2013       N Darwin       BB       13.96(e)         U12       1978       F Martin       PB       12.5       1975       M Fowler       MW       12.9         U13       2013       J Gallaugher       OL       12.03(e)       1976       M Sands       ARD       12.6         U14       2014       J Gallaugher       OL       11.49(e)       1998       S Oksuz       BW       12.6         U15       2013       L McDermott       PB       11.47(e)       1999       S Oksuz       BW       12.5         U16       2001       M Dawson       BB       11.3       2016       I Reeves       PB       12.86(e)         U17       2021       Jack Watters       PB       11.35(e)       2017       I Reeves       PB       12.73(e)         200m									
U12       1978       F Martin       PB       12.5       1975       M Fowler       MW       12.9         U13       2013       J Gallaugher       OL       12.03(e)       1976       M Sands       ARD       12.6         U14       2014       J Gallaugher       OL       11.49(e)       1998       S Oksuz       BW       12.6         U15       2013       L McDermott       PB       11.47(e)       1999       S Oksuz       BW       12.5         U16       2001       M Dawson       BB       11.3       2016       I Reeves       PB       12.86(e)         U17       2021       Jack Watters       PB       11.35(e)       2017       I Reeves       PB       12.73(e)         200m							ū		
U13       2013       J Gallaugher       OL       12.03(e)       1976       M Sands       ARD 12.6         U14       2014       J Gallaugher       OL       11.49(e)       1998       S Oksuz       BW 12.6         U15       2013       L McDermott       PB 11.47(e)       1999       S Oksuz       BW 12.5         U16       2001       M Dawson       BB 11.3       2016       I Reeves       PB 12.86(e)         U17       2021       Jack Watters       PB 11.35(e)       2017       I Reeves       PB 12.73(e)         200m       200m									
U14       2014       J Gallaugher       OL       11.49(e)       1998       S Oksuz       BW       12.6         U15       2013       L McDermott       PB       11.47(e)       1999       S Oksuz       BW       12.5         U16       2001       M Dawson       BB       11.3       2016       I Reeves       PB       12.86(e)         U17       2021       Jack Watters       PB       11.35(e)       2017       I Reeves       PB       12.73(e)         200m       200m									
U15         2013         L McDermott         PB         11.47(e)         1999         S Oksuz         BW         12.5           U16         2001         M Dawson         BB         11.3         2016         I Reeves         PB         12.86(e)           U17         2021         Jack Watters         PB         11.35(e)         2017         I Reeves         PB         12.73(e)           200m         200m         200m         200m         200m         200m         200m			•		` '				
U16 2001 M Dawson BB 11.3 2016 I Reeves PB 12.86(e) U17 2021 Jack Watters PB 11.35(e) 2017 I Reeves PB 12.73(e) 200m 200m			•		` '				
U17         2021         Jack Watters         PB         11.35(e)         2017         I Reeves         PB         12.73(e)           200m					` '				
200m 200m			=						
			2230 11200	_					(0)
U6 2021 L Hunt BW 41.98 (e) 2021 S Quainton LM 42.47 (e)	U6	2021	L Hunt	BW	41.98 (e)	2021	S Quainton	LM	42.47 (e)
U7 1988 N Hebbard LM 35.6 1991 J Hofsink AT 35.6	U7	1988	N Hebbard	LM	35.6	1991	J Hofsink	AT	35.6
U8 1985 G Meadowcroft OL 31.4 2014 M Kenny PB 33.40(e)	U8	1985	G Meadowcroft	OL	31.4	2014	M Kenny	РВ	33.40(e)

U9	1996	A Minchin	LM	30.8	1977	M Eldrid	MW	31.5
U10	1977	F Martin	PB	28.6	1977	M Ashley	LYN	29.7
U11	1977	F Martin	PB	26.5	1974	M Fowler	MW	28.4
U12	1979	F Martin	PB	25.3	1975	M Fowler	MW	27.3
U13	2013	J Gallaugher	OL	24.34(e)	1975	M Fowler	MW	26.5
U14	2013	N George	LM	24.48(e)	2008	B Pires-Parenzee	РВ	26.09(e)
U15	2013	L McDermott	РВ	23.74(e)	1999	B Wood	OL	25.3
U16	1999	C Troode	BB	23.5	2005	E Longo	OL	26.3
U17	2021	Jack Watters	РΒ	23.61(e)	2017	K Speechley	LM	26.13(e)
300n	n			` ,	300m	. ,		
U7	2017	O Charsley	LM	58.61	2022	J Sepi-Ulukita	РВ	59.92
400n	n				400m	•		
U9	1972	K Atkinson	CW	1:09.3	1971	L Quail	LYN	1:13.0
U10	1975	D Wright	MP	1:05.7	1982	M Miragliotta	РВ	1:08.7
U11	1977	F Martin	РВ	1:02.3	1974	M Fowler	MW	1:04.9
U12	2011	N George	LM	59.16(e)	1975	M Fowler	MW	1:00.4
U13	2013	N George	LM	54.56(e)	1975	M Fowler	MW	1:00.4
U14	2014	N George	LM	53.06(e)	2002	R Francisco	OL	0:59.1
U15	1991	John Watters	PB	52.8	2012	M Hollick	OL	0:58.6
U16	1999	C Troode	BB	50.9	2015	K Speechley	LM	1:01.10(e)
U17		N George	LM	52.63(e)	2015	Z O'Meara	BB	1:01.36(e)
500n		14 Goorge	LIVI	02.00(0)	500m	2 0 Micura		1.01.00(0)
U8	2021	A Gray	РВ	1:40.80	2020	G Dirk	OL	1:45.29
800n		71 Olay		1.40.00	800m	O DIIK	<u> </u>	1.40.20
U9	1994	K Taylor	OL	2:40.6	2013	C Kenny	РВ	2:53.63
U10	2021	J Anthony	LM	2:35.18	2016	M Kenny	PB	2:41.11
U11	1974	S Francis	MP	2:25.7	1974	M Fowler	MW	2:33.7
U12	1975	K Davies	RM	2:19.6	2016	C Kenny	PB	2:27.83
012	1975	S Francis	MP	2:19.6	2010	Citeriny	10	2.27.03
U13	2012		LM	2:13.41	2016	K van der Linden	РВ	2:17.41
U14	2012	N George L Shaw	BW		2018	K van der Linden	РВ	2:16.12
U15	1990	S Hair	KD	2:09.80 2:06.8	2004	M Hollick	OL	2:21.6
U16	2011	A Tharle	OL	2:04.15	2006	M Hollick	OL	2:25.8
U17		T Kenworthy-Groen	ВВ	2:03.43	2019	V Miller	BW	2.26.24
1500		C Francis	MD	5.00.7	1500m	0.1/	DD	F.04.74
U11	1974	S Francis	MP	5:00.7	2014	C Kenny	PB	5:21:74
U12	1975	K Davies	RM	4:43.3	2016	C Kenny	PB	5:11.27
	1975	S Francis	MP	4:43.3				
U13	1976	K Davies	RM	4:38.5	2016	K van der Linden	РВ	4:54.34
	2015	L Shaw	BW	4:25.29	2017	K van der Linden	PB	4:51.37
U15	1997	B Johnson	OL	4:30.9	2004	M Hollick	OL	4:54.5
U16		D Bailey	BW	4:19.89	2005	M Hollick	OL	5:06.5
U17		D Bailey	BW	4:25.16	2020	V Miller	BW	5.10.79
	Mini Hu				60m Mini			
U6	2019	K Ogle	LM	12.91	2017	M Hall	OL	13.37
U7	2019	K Ogle	OL	11.34	2022	S Quainton	LM	11.76

60m	Hurdles				60m Hu	rdles		
U8	2011	C Bourne	BW	11.38(e)	2009	I Reeves	PB	11.74(e)
U9	2011	T Field	LM	10.69(e)	1991	A Harding	BB	10.74(6)
U10		L McDermott	PB	10.69(e) 10.99(e)	2017	=	OL	10.7 11.16(e)
						M Holliek		
U11	2012	S Zhoya	LM	9.60 (e)	2000	M Hollick	OL	10.2
1140	2042	C 7hours	DD	0.00 (=)	2000	S Oksuz	BW	10.2
	2013	S Zhoya	PB	9.80 (e)	2009	R D'Cunha	MW	10.19(e)
	Hurdles		1.54	12.00 (a)	80m Hu	rdies T Duncan	1 8 4	15 GE (a)
U11	2019	D Dawson	LM	12.89 (e)	2019		LM	15.65 (e)
	2020	A Dewar	BW	14.51 (e)	2022	AK Bortolotti	OL	14.43 (e)
U13	1997	B Jewell	PB	12.3	2010	C Gibson	PB	13.20(e)
U14	l le malle e				2014	I Reeves	PB	13.08
	Hurdles		DD	12.0	90m Hu	raies		
U14	1999	C Jovanovic	PB	12.8	2015	I Booyes	DD	12 70 (a)
U15					2015	I Reeves	PB	13.79 (e)
U16					2016 100m H	I Reeves	PB	13.88 (e)
	1 Hurdle		DD	12 10 (-)	TOUTH H	uruies		
	2019	Jack Waters	PB	13.10 (e)				
	2010	M Craggs	BB	13.84 (e)	0044	A Data	-	45.00
U17		G Artemis	OL	13.6	2014	A Reid	PB	15.83
	n Hurdle			44.00				
	2021	J Watters	РВ	14.66	000 ::			
200n	n Hurdle				200m H	urdies		
1140					0000	8 4 1 1 H2 1	$\sim$	00 0
	2015	S Rajakovic	BW	27.53	2002	M Hollick	OL	29.3
U14	2018	Jack Watters	BW PB	27.53 26.98(e)	2003	M Hollick	OL OL	29.3 29.1
U14 300n	2018 n Hurdle	Jack Watters s	РВ	26.98(e)	2003 300m H	M Hollick urdles	OL	29.1
U14 300n U15	2018 n Hurdle 2019	Jack Watters s Jack Watters	PB PB	26.98(e) 42.23	2003 300m H 2022	M Hollick urdles <b>K Adams</b>	OL OL	29.1 <b>49.39</b>
U14 300n U15 U16	2018 Hurdle 2019 2020	Jack Watters s Jack Watters D Bailey	PB PB BW	26.98(e) 42.23 42.93	2003 300m H <b>2022</b> 2016	M Hollick urdles K Adams A Cronin	OL OL BB	29.1 <b>49.39</b> 47.77
U14 300n U15 U16 <b>U17</b>	2018 Hurdle 2019 2020 <b>2021</b>	Jack Watters s Jack Watters	PB PB	26.98(e) 42.23	2003 300m H 2022 2016 2018	M Hollick urdles <b>K Adams</b> A Cronin A Cronin	OL OL	29.1 <b>49.39</b>
U14 300n U15 U16 <b>U17</b> 700m	2018 1 Hurdle 2019 2020 <b>2021</b> Walk	Jack Watters s Jack Watters D Bailey Jack Watters	PB PB BW <b>PB</b>	26.98(e) 42.23 42.93 <b>41.30</b>	2003 300m H 2022 2016 2018 700m W	M Hollick urdles K Adams A Cronin A Cronin	OL BB BB	<b>49.39 47.77 49.09</b>
U14 300n U15 U16 <b>U17</b> 700m U9	2018 1 Hurdle 2019 2020 <b>2021</b> Walk 1989	Jack Watters s Jack Watters D Bailey	PB PB BW <b>PB</b>	26.98(e) 42.23 42.93	2003 300m H 2022 2016 2018 700m W 1983	M Hollick urdles K Adams A Cronin A Cronin /alk H Walsh	OL OL BB	29.1 <b>49.39</b> 47.77
U14 300n U15 U16 <b>U17</b> 700m U9	2018 n Hurdle 2019 2020 2021 Walk 1989 m Walk	Jack Watters s Jack Watters D Bailey Jack Watters D Schmidberger	PB BW PB	26.98(e) 42.23 42.93 41.30 3:46.8	2003 300m H 2022 2016 2018 700m W 1983 1100 Wa	M Hollick urdles K Adams A Cronin A Cronin /alk H Walsh	OL BB BB BB	<b>49.39 47.77 49.09</b> 3:48.8
U14 300n U15 U16 <b>U17</b> 700m U9 1100 U10	2018 n Hurdle 2019 2020 2021 Walk 1989 m Walk 1996	Jack Watters  Jack Watters  D Bailey  Jack Watters  D Schmidberger  T Hellings	PB PB BW PB LM OL	26.98(e) 42.23 42.93 <b>41.30</b> 3:46.8 5:34.4	2003 300m H 2022 2016 2018 700m W 1983 1100 W 2009	M Hollick urdles  K Adams A Cronin A Cronin /alk H Walsh alk M Johns	OL BB BB BB	29.1 49.39 47.77 49.09 3:48.8 5:41.84
U14 300n U15 U16 <b>U17</b> 700m U9 1100 U10	2018 a Hurdle 2019 2020 2021 Walk 1989 m Walk 1996 1995	Jack Watters s Jack Watters D Bailey Jack Watters D Schmidberger	PB BW PB	26.98(e) 42.23 42.93 41.30 3:46.8	2003 300m H 2022 2016 2018 700m W 1983 1100 W 2009 2010	M Hollick urdles K Adams A Cronin A Cronin /alk H Walsh alk M Johns M Johns	OL BB BB BB	<b>49.39 47.77 49.09</b> 3:48.8
U14 300n U15 U16 <b>U17</b> 700m U9 1100 U10 U11 1500	2018 n Hurdle 2019 2020 <b>2021</b> Walk 1989 m Walk 1996 1995 m Walk	Jack Watters  Jack Watters  D Bailey  Jack Watters  D Schmidberger  T Hellings  J Klauz	PB BW PB LM OL OL	26.98(e) 42.23 42.93 <b>41.30</b> 3:46.8 5:34.4 5:44.4	2003 300m H 2022 2016 2018 700m W 1983 1100 W 2009 2010 1500m V	M Hollick urdles K Adams A Cronin A Cronin /alk H Walsh alk M Johns M Johns Walk	OL BB BB BB PB	29.1 49.39 47.77 49.09 3:48.8 5:41.84 5:41.90
U14 300n U15 U16 <b>U17</b> 700m U9 1100 U10 U11 1500 U12	2018 n Hurdle 2019 2020 <b>2021</b> Walk 1989 m Walk 1996 1995 m Walk	Jack Watters  Jack Watters  D Bailey  Jack Watters  D Schmidberger  T Hellings  J Klauz  N Avery	PB BW PB LM OL OL BB	26.98(e) 42.23 42.93 <b>41.30</b> 3:46.8 5:34.4 5:44.4	2003 300m H 2022 2016 2018 700m W 1983 1100 W 2009 2010 1500m V 2012	M Hollick urdles K Adams A Cronin A Cronin /alk H Walsh alk M Johns M Johns Walk M Johns	OL BB BB BB PB PB	29.1 49.39 47.77 49.09 3:48.8 5:41.84 5:41.90 7:36.07
U14 300n U15 U16 <b>U17</b> 700m U9 1100 U10 U11 1500 U12 U13	2018 1 Hurdle 2019 2020 2021 Walk 1989 m Walk 1996 1995 m Walk 1997	Jack Watters  Jack Watters  D Bailey  Jack Watters  D Schmidberger  T Hellings  J Klauz  N Avery N Avery	PB BW PB LM OL OL BB BB	26.98(e) 42.23 42.93 <b>41.30</b> 3:46.8 5:34.4 5:44.4 7:08.4 6:51.1	2003 300m H 2022 2016 2018 700m W 1983 1100 W 2009 2010 1500m W 2012 2008	M Hollick urdles K Adams A Cronin A Cronin /alk H Walsh alk M Johns M Johns Walk M Johns H Watson	OL BB BB BB PB PB PB	29.1 49.39 47.77 49.09 3:48.8 5:41.84 5:41.90 7:36.07 7:12.8
U14 300n U15 U16 <b>U17</b> 700m U9 1100 U10 U11 1500 U12 U13 U14	2018 1 Hurdle 2019 2020 2021 Walk 1989 m Walk 1996 1995 m Walk 1997 1997	Jack Watters  Jack Watters D Bailey Jack Watters  D Schmidberger  T Hellings J Klauz  N Avery N Avery N Avery	PB BW PB LM OL OL BB BB BB	26.98(e)  42.23 42.93 41.30  3:46.8  5:34.4 5:44.4  7:08.4 6:51.1 6:47.1	2003 300m H 2022 2016 2018 700m W 1983 1100 W 2009 2010 1500m W 2012 2008 2008	M Hollick urdles K Adams A Cronin A Cronin /alk H Walsh alk M Johns M Johns Walk M Johns H Watson H Watson	OL BB BB BB PB PB PB WBW	29.1 49.39 47.77 49.09 3:48.8 5:41.84 5:41.90 7:36.07 7:12.8 6:57:70
U14 300n U15 U16 <b>U17</b> 700m U9 1100 U10 U11 1500 U12 U13 U14 U15	2018 1 Hurdle 2019 2020 2021 Walk 1989 m Walk 1996 1995 m Walk 1997 1997 1999	Jack Watters  Jack Watters  D Bailey  Jack Watters  D Schmidberger  T Hellings  J Klauz  N Avery  N Avery  N Avery  J Gawley	PB BW PB LM OL OL BB BB BB BB BB	26.98(e)  42.23 42.93 41.30  3:46.8  5:34.4 5:44.4  7:08.4 6:51.1 6:47.1 6:28.6	2003 300m H 2022 2016 2018 700m W 1983 1100 W 2009 2010 1500m W 2012 2008 2008 2009	M Hollick urdles K Adams A Cronin A Cronin /alk H Walsh alk M Johns M Johns Walk M Johns H Watson H Watson H Watson	OL BB BB BB PB PB PB WBW BW	29.1 49.39 47.77 49.09 3:48.8 5:41.84 5:41.90 7:36.07 7:12.8 6:57:70 7:05.75
U14 300n U15 U16 <b>U17</b> 700m U9 1100 U10 U11 1500 U12 U13 U14 U15 U16	2018 1 Hurdle 2019 2020 2021 Walk 1989 m Walk 1996 1995 m Walk 1997 1997 1999 1995 2000	Jack Watters  Jack Watters  D Bailey  Jack Watters  D Schmidberger  T Hellings  J Klauz  N Avery  N Avery  N Avery  N Avery  J Gawley  J Klauz	PB BW PB LM OL OL BB BB BB BB OL	26.98(e)  42.23 42.93 41.30  3.46.8  5.34.4 5.44.4  7.08.4 6.51.1 6.47.1 6.28.6 6.22.3	2003 300m H 2022 2016 2018 700m W 1983 1100 W 2009 2010 1500m W 2012 2008 2008 2009 2010	M Hollick urdles  K Adams A Cronin A Cronin /alk H Walsh alk M Johns M Johns Walk M Johns H Watson H Watson H Watson H Watson	OL BB BB BB PB PB PB BW BW BW BW	29.1 49.39 47.77 49.09 3:48.8 5:41.84 5:41.90 7:36.07 7:12.8 6:57:70 7:05.75 7.05.00
U14 300n U15 U16 <b>U17</b> 700m U9 1100 U10 U11 1500 U12 U13 U14 U15 U16 U17	2018 1 Hurdle 2019 2020 2021 Walk 1989 m Walk 1996 1995 m Walk 1997 1999 1995 2000 2000	Jack Watters  Jack Watters  D Bailey  Jack Watters  D Schmidberger  T Hellings  J Klauz  N Avery  N Avery  N Avery  J Gawley	PB BW PB LM OL OL BB BB BB BB BB	26.98(e)  42.23 42.93 41.30  3:46.8  5:34.4 5:44.4  7:08.4 6:51.1 6:47.1 6:28.6	2003 300m H 2022 2016 2018 700m W 1983 1100 W 2009 2010 1500m W 2012 2008 2008 2009 2010 2012	M Hollick urdles  K Adams A Cronin A Cronin /alk H Walsh alk M Johns M Johns M Johns H Watson	OL BB BB BB PB PB PB WBW BW	29.1 49.39 47.77 49.09 3:48.8 5:41.84 5:41.90 7:36.07 7:12.8 6:57:70 7:05.75
U14 300n U15 U16 <b>U17</b> 700m U9 1100 U10 U11 1500 U12 U13 U14 U15 U16 U17 Long	2018 1 Hurdle 2019 2020 2021 Walk 1989 m Walk 1996 1995 m Walk 1997 1997 1999 1995 2000 2000 Jump	Jack Watters s Jack Watters D Bailey Jack Watters D Schmidberger T Hellings J Klauz N Avery N Avery N Avery J Gawley J Klauz J Klauz	PB BW PB LM OL OL BB BB BB OL OL	26.98(e)  42.23 42.93 41.30  3:46.8  5:34.4 5:44.4  7:08.4 6:51.1 6:47.1 6:28.6 6:22.3 6:42.7	2003 300m H 2022 2016 2018 700m W 1983 1100 W 2009 2010 1500m V 2012 2008 2008 2009 2010 2012 Long Ju	M Hollick urdles  K Adams A Cronin A Cronin /alk H Walsh alk M Johns M Johns Walk M Johns H Watson	OL BB BB BB PB PB BW BW BW BW BW	29.1 49.39 47.77 49.09 3:48.8 5:41.84 5:41.90 7:36.07 7:12.8 6:57:70 7:05.75 7.05.00 7.08.00
U14 300n U15 U16 <b>U17</b> 700m U9 1100 U10 U11 1500 U12 U13 U14 U15 U16 U17 Long	2018 1 Hurdle 2019 2020 2021 Walk 1989 m Walk 1996 1995 m Walk 1997 1997 1999 1995 2000 2000 Jump 2022	Jack Watters  Jack Watters  D Bailey  Jack Watters  D Schmidberger  T Hellings  J Klauz  N Avery  N Avery  N Avery  J Gawley  J Klauz  J Klauz  C Singleton	PB BW PB LM OL OL BB BB BB BB OL OL	26.98(e)  42.23 42.93 41.30  3:46.8  5:34.4 5:44.4  7:08.4 6:51.1 6:47.1 6:28.6 6:22.3 6:42.7	2003 300m H 2022 2016 2018 700m W 1983 1100 W 2009 2010 1500m V 2012 2008 2008 2009 2010 2012 Long Ju 2017	M Hollick urdles  K Adams A Cronin A Cronin /alk H Walsh alk M Johns M Johns Walk M Johns H Watson M Watson H Watson H Watson H Watson H Watson	OL  OL  BB  BB  BB  PB  PB  BW  BW  BW  BW  COL	29.1 49.39 47.77 49.09 3:48.8 5:41.84 5:41.90 7:36.07 7:12.8 6:57:70 7:05.75 7.05.00 7.08.00 2.71
U14 300n U15 U16 <b>U17</b> 700m U9 1100 U10 U11 1500 U12 U13 U14 U15 U16 U17 Long	2018 n Hurdle 2019 2020 2021 Walk 1989 m Walk 1996 1995 m Walk 1997 1997 1999 1995 2000 2000 Jump 2022	Jack Watters  S Jack Watters D Bailey Jack Watters  D Schmidberger  T Hellings J Klauz  N Avery N Avery N Avery J Gawley J Klauz  J Klauz  C Singleton D Chan	PB PB W PB  LM OL OL BB BB BB BB OL OL COL LM OL	26.98(e)  42.23 42.93 41.30  3:46.8  5:34.4 5:44.4  7:08.4 6:51.1 6:47.1 6:28.6 6:22.3 6:42.7  2.87 3.36	2003 300m H 2022 2016 2018 700m W 1983 1100 W 2009 2010 1500m V 2012 2008 2008 2009 2010 2012 Long Ju 2017 2014	M Hollick urdles  K Adams A Cronin A Cronin /alk H Walsh alk M Johns M Johns Walk M Johns H Watson H Mall A Mott	OL BB BB BB PB PB BW BW BW BW COL LM	29.1 49.39 47.77 49.09 3:48.8 5:41.84 5:41.90 7:36.07 7:12.8 6:57:70 7:05.75 7.05.00 7.08.00 2.71 3.17
U14 300n U15 U16 <b>U17</b> 700m U9 1100 U10 U11 1500 U12 U13 U14 U15 U16 U17 Long	2018 1 Hurdle 2019 2020 2021 Walk 1989 m Walk 1996 1995 m Walk 1997 1997 1999 1995 2000 2000 Jump 2022	Jack Watters  Jack Watters  D Bailey  Jack Watters  D Schmidberger  T Hellings  J Klauz  N Avery  N Avery  N Avery  J Gawley  J Klauz  J Klauz  C Singleton	PB BW PB LM OL OL BB BB BB BB OL OL	26.98(e)  42.23 42.93 41.30  3:46.8  5:34.4 5:44.4  7:08.4 6:51.1 6:47.1 6:28.6 6:22.3 6:42.7	2003 300m H 2022 2016 2018 700m W 1983 1100 W 2009 2010 1500m V 2012 2008 2008 2009 2010 2012 Long Ju 2017	M Hollick urdles  K Adams A Cronin A Cronin /alk H Walsh alk M Johns M Johns Walk M Johns H Watson M Watson H Watson H Watson H Watson H Watson	OL  OL  BB  BB  BB  PB  PB  BW  BW  BW  BW  COL	29.1 49.39 47.77 49.09 3:48.8 5:41.84 5:41.90 7:36.07 7:12.8 6:57:70 7:05.75 7.05.00 7.08.00 2.71

U10	1987	G Meadowcroft	OL	4.51	1993	B Wood	OL	4.41
U11	1981	M Hamilton	CW	5.16	1972	L Richmond	ΑT	4.84
U12	2014	T Field	LM	5.43	2014	S White	ΡВ	5.09
U13	1980	F Martin	PB	6.26	1996	S Oksuz	BW	5.22
U14	2016	S Rajakovic	BW	5.94	2014	C Blackman	OL	5.52
U15	2000	J Surjan	РВ	6.28	1999	S Oksuz	BW	5.64
U16	2014	M Liddelow	РВ	6.40	2017	C Blackman	OL	5.56
U17	2011	M Craggs	BB	6.60	2018	C Blackman	OL	5.67
Triple	e Jump	- 55			Triple Ju	mp		
U10	1984	M Cattalini	OL	9.34	1993	B Wood	OL	8.98
U11	2013	S Zhoya	LM	9.98	1995	S Oksuz	BW	9.52
U12	2015	T Field	LM	11.33	2013	C Blackman	BW	10.27
U13	2014	S Rajakovic	BW	12.69	2014	C Blackman	BW	10.83
U14	2016	S Rajakovic	BW	13.25	2015	C Blackman	OL	11.11
U15	1990	S Hair	KD	13.07	2016	C Blackman	OL	11.56
U16	2014	M Liddelow	РВ	13.25	2017	C Blackman	OL	11.58
U17	2022	X Miller	ВW	13.12	2018	C Blackman	OL	12.49
High	Jump				High Jun	np		
U8	1980	J Edlich	OL	1.11	2016	B Stanes	OL	1.07
U9	2022	W Kay	LM	1.22	2014	M Kenny	РВ	1.15
U10	2011	C Fitzgerald	BW	1.23	1983	K Woodward	KD	1.25
	2016	J Whitelaw	РВ	1.23				
U11	1977	D Anderson	MW	1.47	1979	G Legge		1.37
U12	1977	D Anderson	MW	1.60	1983	L Shenstone	BW	1.57
U13	1978	D Anderson	MW	1.73	2010	N Robinson	РΒ	1.60
U14	2014	L Fox	BB	1.76	2010	N Robinson	ΡВ	1.62
U15	2014	L Fox	BB	1.85	2011	N Robinson	РΒ	1.62
U16	2015	L Fox	LM	1.88	1999	S Blackney	BB	1.60
U17	2022	C Aziz	LM	1.85	2015	L Lowrey	BW	1.51
Vorte	ex				Vortex			
U6	2022	C Singleton	LM	20.96	2022	M Lujan Rocha	BW	10.80
U7	2020	K Ogle	LM	26.52	2019	T Lobik	OL	17.60
Turbo	o Javelir	า			Turbo Ja	velin		
U8	2021	K Ogle	LM	21.48	2004	A Robinson	LM	18.24
U9	2022	K Ogle	LM	28.57	2005	A Robinson	LM	21.63
U10	2017	T Dawson	OL	28.45	2017	P Brindle	OL	23.36
Jave	lin 400g				Javelin 4	100g		
U11	1980	A Foley	BB	42.78	2007	A Robinson	LM	29.29
U12	1980	A Foley	BB	44.96	2008	A Robinson	PB	34.79
Jave	lin 600g				Javelin 4	100g		
U13	1981	R Giroud	MW	45.06	2020	E Kempson	LM	41.40
U14	2000	D Prigmore	РВ	51.18	2014	L Ilievski	BW	38.94

Javel	lin 700g				Javelin 5	00g		
U15	1999	C Jovanovic	PB	56.7	2022	E Kempson	LM	41.28
	2010	M Craggs	ВВ	51.24	2016	l Taylor	РВ	39.07
	2002	A Hofstee	CW	52.0	2013	A Robinson	РВ	36.04
	Put 1.0k				Shot Put			
U6	2022	C Singleton	LM	4.66	2022	S McCarthy	BW	4.77
U7	2022	J Groombridge	BW	5.92	2021	A Nadin	РВ	4.35
Shot	Put 1.5k				Shot Put	1.5kg		
U8	1989	N Hebbard	LM	8.29	2004	A Robinson	LM	6.69
Shot	Put 2kg				Shot Put	2kg		
U9	1989	N Hebbard	LM	8.81	2016	A Watters	РВ	7.43
U10	1973	S Fazey	OL	10.18	1989	A Christian	РВ	8.84
U11	1998	H O'Brien	PB	11.16	2012	J Patterson	OL	9.55
U12	2019	K Summerell	OL	10.88	2020	L Bussell	BW	12.14
	Put 3kg				Shot Put			
U13	1982	R Giroud	MW	14.64	2020	E Kempson	LM	11.74
U14	2015	L Fox	ВВ	15.11	1992	B Payze	РВ	12.81
U15					1993	B Payze	РВ	13.57
U16					2015	I Taylor	PB	12.84
U17					2016	I Taylor	PB	12.37
	Put 4kg				Shot Put	,		
	2002	T Grabe	OL	15.99		9		
	1998	J Hofstee	OL	15.86				
	Put 5kg	V	<u> </u>					
	2000	S Leighton	CW	13.23				
	us 350g	z zeiginen	•		Discus 3	50a		
U6	2018	K Ogle	LM	13.47	2022	S McCarthy	вw	11.36
U7	2001	M O'Brien		19.79	1993	S Dunnet	PB	15.09
	us 500g	W C Brieff	J 1111	10.70	Discus 5			10.00
U8	1992	A Prince	РВ	24.70	1994	S Dunnet	РВ	19.72
U9	1989	N Hebbard	LM	29.73	1988	A Christian	PB	22.86
	1979	N Hancy	OL	32.96	1989	A Christian	PB	27.24
	2020	D Dawson	LM	28.22	2019	L Bussell	BW	27.17
	us 750g	D Dawson	LIVI	20.22	Discus 7		D * * *	21.11
	1981	A Foley	ВВ	40.04	1995	L Smith	OL	32.74
	1982	R Giroud	MW	45.50	1991	B Payze	PB	37.42
	ıs 1kg	511044		10.00	Discus 1			J1.72
	2000	D Prigmore	PB	51.18	1992	B Payze	РВ	37.80
	1991	A Casey	PB	47.10	1992	B Payze	PB	38.89
U16	1001	Odddy	. 5	.7.10	2003	L Smith	LM	40.55
U17					2003	S Fenwick	OL	38.03
	ıs 1.5kg				2009	O I CHWICK	OL.	50.05
	2004	M Malone	OL	46.66				
	2004	X Miller	BW	40.86				
017	2022	∧ miller	BW	40.88				

# **Open Records**

AT Attadale	LM Leeming	MP Mount Pleasant
BB Bateman/Bull Creek	MW Melway/Winthrop	OL Olympia
BW Brentwood	COO Coolbellup	PB Palmyra/Bicton
KD Kardinya	LYN Lynwood	RM Rossmoyne
CW Carawatha/Willagee	ARD Ardross	HIL Hilton
SP Spearwood	KIT Kitchener	

Open records are recognised where a registered Melville Little Athletics Centre athlete can provide proof of a better performance in any event, at any authorised AW State Championship or Little Athletics National Competition, excluding country meets. The onus of responsibility rests with the athlete or parent contacting the Centre Executive by June of each year to be included in the subsequent season's handbook.

BOY	S				GIRLS	6		
Age	Year	Name	Club	Result	Year	Name	Club	Result
50m					50m			
U7	1996	B Abel	LM	8.70	1990	A Harding	BB	8.60
70m					70m			
U6	2019	K Ogle	LM	13.37(e)	2017	M Hall	OL	13.87(e)
U7	2011	J Cleaver	BW	11.64	2014	A Mott	LM	11.99
U8	1986	G Meadowcroft	OL	10.40	1981	D Evans	OL	11.00
					1997	K Elliss	PB	11.00
U9	2007	L McDermott	РВ	9.70	1977	M Eldrid	MW	10.1
U10	1987	G Meadowcroft	OL	9.90	1992	A Harding	BB	10.10
100					100m			
U6	2019	E Hiemstra	PB	18.88(e)	2022	A Jones	OL	19.17 (e)
U7	1988	N Hebbard	LM	16.60	2014	A Mott	LM	17.09
					2010	H Sullivan	LM	17.30
U8	1986	G Meadowcroft	OL	14.50	1991	A Harding	BB	15.70
U9	1987	G Meadowcroft	OL	13.90	1975	C Smith	PB	14.60
U10	1971	S Kinniment	BW	13.00	2010	Z Walker	PB	13.98
U11	1978	F Martin	PB	12.90	2013	N Darwin	BB	13.16
U12	1979	F Martin	PB	12.40	2011	G Boxley	PB	12.50
U13	2015	S Rajakovic	BW	11.22	2012	G Boxley	PB	12.49
U14	2014	J Gallaugher	OL	11.09	2013	G Boxley	PB	11.99
U15	2013	L McDermott	PB	10.89	2016	I Reeves	PB	12.25
U16	2002	M Dawson	PB	10.90	2017	I O'Meara	BB	12.24 (e)
U17	2022	Jack Watters	РВ	11.09	2010	R O'Kane	BB	12.53
200					200m			
U6	2021	L Hunt	BW	41.98e	2021	S Quainton	LM	42.47 (e)
U7	1988	N Hebbard	LM	35.6	1991	J Hofsink	AT	35.6
U8	1986	G Meadowcroft	OL	31.0	1992	A Chequer	BW	32.9
U9	1987	G Meadowcroft	OL	29.4	1992	A Harding	BB	30.4
U10	1973	K Atkinson	CW	28.0	2000	M Hollick	OL	29.2

U11	1978	F M	artin	РВ	26.3	2001	M Hollick	OL	27.2
	2013	S Zł	noya	LM	26.3				
U12	1979	F M		PB	24.7	2002	M Hollick	OL	26.6
U13	1980	F M	artin	PB	23.6	2015	J Bain	PB	25.47
U14	2014	J Ga	allaugher	OL	22.6	1990	L Miller	MW	25.2
U15	2013	L Mo	Dermott	PB	22.52	2015	K Speechley	LM	24.86
U16	1998	C Tr	roode	BB	23.1	2017	I O'Meara	BB	25.38(e)
U17	2002	MS	imon	OL	23.2	2018	I Reeves	PB	25.70
300m	1					300m			
U7	2017	O Ch	narsley	LM	58.61	2022	J Sepi-Ulukita	PB 5	9.92
400m	1					400m			
U9	1972	K At	kinson	CW	1:09.3	1984	L Chadwick	BB	1:12.70
U10	1986	Johr	n Watters	PB	1:04.4	1982	M Miragliotta	PB	1:05.70
U11	1978	F M	artin	PB	1:00.6	2015	C Kenny	PB	1:02:75
U12	1979	F M	artin	PB	55.0	2016	K van der Linden	PB	59.06
U13	1980	F M	artin	PB	51.9	1995	C Cochrane	MW	59.4
						2003	M Hollick	OL	59.4
U14	2014	ΝG	eorge	LM	50.83	2002	M Wheatley	PB	57.8
U15	2015	ΝG	eorge	LM	51.0	2015	K Speechley	OL	57.48
U16	2015	L Mo	oore	BB	49.52	2006	E Longo	OL	1:00.1
U17	2017	ΝG	eorge	LM	49.32	2014	N Clark	LM	59.52
500m	1					500m			
U8	2018	O CI	narsley	LM	1:41.00	2022	E Jones	OL	1:44.00
800m	1					800m			
U9	1994	K Ta	ıylor	OL	2:38.9	2006	N Clark	LM	2:50.10
U10	2021	J An	thony	LM	2:28.26	2016	M Kenny	PB	2:37.19
U11	1986	O Da	artnall	MP	2:21.9	2008	N Clark	LM	2:29.40
U12	2012	N G	eorge	LM	2:14.55	2016	K van der Linden	PB	2:23.19
U13	2015	L Sh	aw	BW	2:06:25	2003	M Hollick	OL	2:15.60
U14	2016	L Sh	aw	BW	1:59.01	2017	K van der Linden	PB	2:16.12
U15	1998	M M	cNally	BB	2:03.5	2005	M Hollick	OL	2:15.90
U16	2013	T	Kenworthy-	BB	2:02.58	2012	K Audsley	MW	2:21.22
U17	2014	T	Kenworthy-	BB	1:59.29	2013	K Audsley	MW	2:22.01
4500									
1500	m					1500m	1		
U11	m 1986	O Da	artnall	MP	4:47.20	1500m 2008	n N Clark	LM	5:10.80
			artnall artnall	MP MP	4:47.20 4:41.10			РВ	5:10.80 4:54.92
U11	1986		artnall			2008	N Clark		
U11 U12	1986 1987	O Da	artnall aw	MP	4:41.10	2008 2016	N Clark C Kenny	РВ	4:54.92
U11 U12 U13	1986 1987 2015	O Da L Sh L Sh	artnall aw	MP BW	4:41.10 4:18:17	2008 2016 2016	N Clark C Kenny K van der Linden	PB PB	4:54.92 4:54.34
U11 U12 U13 U14	1986 1987 2015 2016	O Da L Sh L Sh B Pr	artnall aw aw	MP BW BW	4:41.10 4:18:17 4:08.83	2008 2016 2016 2000	N Clark C Kenny K van der Linden A Anderson	PB PB LM	4:54.92 4:54.34 4:51.10 4:48.80 5:04.55
U11 U12 U13 U14 U15	1986 1987 2015 2016 1992	O Da L Sh L Sh B Pr	artnall aw aw osser etzner	MP BW BW MP	4:41.10 4:18:17 4:08.83 4:17.80	2008 2016 2016 2000 2001	N Clark C Kenny K van der Linden A Anderson A Anderson	PB PB LM LM	4:54.92 4:54.34 4:51.10 4:48.80

60m	Mini Hurd	les			60m M	ini Hurdles		
U6	2019	K Ogle	LM	12.91	2017	M Hall	OL	13.37
U7	2020	A Gray	РВ	11.32	2022	S Quainton	LM	11.76
60m	Hurdles	,			60m H			
U8	2012	C Bourne	BW	10.56	2014	M Kenny	РВ	11.13
U9	2012	T Field	LM	9.97	1995	T Brown	MW	10.60
U10	1997	M Schrader	LM	10.1	1997	C Douglas	OL	10.30
	2012	S Zhoya	LM	10.1				
U11	2013	S Zhoya	LM	9.13	2001	M Hollick	OL	9.50
U12	2014	S Zhoya	РВ	9.10	2014	S White	PB	9.60
80m	Hurdles				80m H	urdles		
U11	2019	D Dawson	LM	12.89e	2019	T Duncan	LM	15.65e
U12	2021	D Dawson	LM	13.19e	2021	T Duncan	LM	14.20e
U13	2015	S Zhoya	ΡВ	11.61	1997	A Chequer	BW	12.60
U14					2015	I Reeves	PB	12.20
					2000	T Pollard	РВ	12.70
90m	Hurdles				90m H	urdles		
U14	2012	L McDermott	РВ	12.74				
U15					2014	S Williams	BB	12.99
U16					2017	I Reeves	РВ	13.38(e)
100m	n Hurdles				100m H	Hurdles		
U15	2019	Jack Watters	ΡВ	13.10e				
U16	2003	C Artemis	CW	13.4				
U17					2018	I Reeves	PB	13.77e
110m	n Hurdles							
U17	2011	M Craggs	ВВ	14.00				
200m	n Hurdles				200m H	Hurdles		
U13	2015	S Rajakovic	BW	25.39	2016	M Hebiton	OL	28.61
U14	2016	S Rajakovic	BW	25.22	2015	I Reeves	PB	28.26
300m	n Hurdles				300m H	lurdles		
U15	2019	Jack Watters	PB	42.23	2022	K Adams	OL	46.60
U16	2020	D Bailey	BB	42.93	2017	A Cronin	BB	45.85
U17	2021	Jack Watters	РВ	41.30	2018	A Cronin	ВВ	46.26
7000	n Walk				700m \	Malk		
700II	1983	A Eitzgereld	MW	3:36.3	1992	A Thevenau	ВВ	3:41.3
	m Walk	A Fitzgerald	IVIVV	3.30.3			DD	3.41.3
U10	m vvaik 1996	T Hellings	OL	5:34.4	1100m 2009	M Johns	PB	5:41.84
U11	1995	J Klauz	OL	5:37.3	2009	K Holt	РБ OL	5:34.1
		J Niauz	OL	5.37.3			OL	5.34.1
U12	m Walk 1997	N Aven	ВВ	7:08.4	1500m 1999		BB	7:13.8
U13	1997	N Avery	ВВ	6:51.1	2008	S Avery H Watson	BW	7.13.6 7:00.5
U14		N Avery	ВВ		2006	H Watson	BW	
	1999	N Avery		6:47.1				6:48.2
U15	1995	J Gawley	BB	6:28.4	2009	H Watson	BW	6:54.30
U16	2000	J Klauz	OL	6:21.9	2011	H Watson	BW	7.05.00
U17	2001	J Klauz	OL	6:42.7	2012	H Watson	BW	6:59.85

_	Jump				Long Ju	•		
U6	2022	C Singleton	LM	2.87	2017	M Hall	OL	2.71
U7	1996	D Chan	OL	3.36	1990	L Smith	OL	3.2
U8	1986	G Meadowcroft	OL	4.09	1983	L Miller	CW	3.7
U9	1987	G Meadowcroft	OL	4.37	2009	Z Walker	PB	3.99
U10	1987	M Chequer	BW	4.67	1993	B Wood	OL	4.41
U11	1981	M Hamilton	CW	5.16	1972	L Richmond	ΑT	4.84
U12	2014	S Zhoya	PB	5.48	2014	S White	PB	5.09
U13	2015	S Rajakovic	BW	6.56	2002	J McKinnon	BB	5.34
U14	2016	S Rajakovic	BW	6.43	1998	S Oksuz	BW	5.59
U15	1998	W Surjan	РВ	6.32	1999	S Oksuz	BW	6.19
U16	1999	G Artemis	OL	6.40	2017	C Blackman	OL	5.76
	2014	M Liddelow	РВ	6.40				
U17	2011	M Craggs	ВВ	6.69	2018	C Blackman	OL	5.67
Triple	e Jump				Triple J	ump		
U10	1988	G Meadowcroft	OL	9.82	2011	C Blackman	BW	9.53
U11	2013	S Zhoya	LM	10.89	1998	C Douglas	OL	10.12
U12	1988	S Hair	KD	11.46	2001	J McKinnon	BB	11.04
U13	2014	S Rajakovic	BW	13.09	2014	C Blackman	BW	10.83
U14	2016	S Rajakovic	BW	13.25	1994	B Payze	PB	11.11
U15	1991	S Hair	KD	13.19	2016	C Blackman	OL	11.80
U16	2013	J Konle	OL	13.90	2017	C Blackman	OL	11.58
U17	2022	X Miller	BW	13.12	2018	C Blackman	OL	12.49
	Jump	711111101			High Ju			
U8	1980	J Edlich	OL	1.11	2015	B Stanes	OL	1.07
U9	1975	D Anderson	MW	1.28	1982	J Mullings	KD	1.18
U10	1980	J Cook	MW	1.42	1983	K Woodward	KD	1.25
U11	1977	D Anderson	MW	1.58	1982	K. Bailey	MW	1.43
U12	1978	D Anderson	MW	1.60	1983	L Shenstone	BW	1.57
U13	1979	D Anderson	MW	1.82	2008	K Sexton	OL	1.65
U14	2021	C Schimer	PB	1.80	2000	N Robinson	PB	1.68
U15	1990	J Pozzi	MP	1.93	2011	N Robinson	PB	1.65
U16	2013	J Konle	OL	1.90	1999	S Blackney	ВВ	1.60
010		•	LM		1999	S blackfley	ББ	1.00
U17	2016	L Fox		1.90	2045	I I accompany	DW	4.54
	2022	C Aziz	LM	1.85	2015	L Lowrey	BW	1.51
Vorte		0.01		00.00	Vortex		D)A/	40.00
U6	2022	C Singleton	LM	20.96	2022	M Lujan Rocha	BW	10.80
U7	2020	K Ogle	LM	26.52	2019	T Lobik	OL	17.60
	o Javelin	55	0111	04.04	Turbo J			40.00
U8	2002	D Duplock	CW	24.04	2004	A Robinson	LM	18.30
U9	2022	K Ogle	LM	28.57	2005	A Robinson	LM	22.26
U10	2017	T Dawson	OL	28.45	2017	P Brindle	OL	23.36

Javelin 400	g			Javelin	400g		
U11 1980	A Foley	BB	42.78	2001	J O'Donovan	BW	30.74
U12 1980	A Foley	BB	47.70	2008	A Robinson	PB	34.79
Javelin 600	g			Javelin	400g		
U13 1998	C Jovanovic	РВ	46.46	2020	E Kempson	LM	41.40
U14 1990	C Roebuck	MW	54.56	2021	E Kempson	LM	40.76m
Javelin 700	g			Javelin	500g		
U15 1991	C Roebuck	MW	59.84	2015	L Ilievski	BW	45.96
U16 2010	M Craggs	BB	51.24	2021	A Richards	LM	42.81
U17 2002	A Hoftsee	CW	52.00	2013	A Robinson	PB	37.45
Shot Put 1.0	Okg			Shot P	ut 1.0kg		
U6 2022	C Singleton	LM	4.66	2022	S McCarthy	BW	4.77
U7 2022	J Groombridge	BW	5.92	2021	A Nadin	PB	4.35
Shot Put 1.5	5kg			Shot P	ut 1.5kg		
U8 1989	N Hebbard	LM	9.41	1988	A Christian	PB	7.46
Shot Put 2k	g			Shot P	ut 2kg		
U9 1975	A Reeves	AT	9.31	1989	A Christian	PB	7.59
U10 1973	S Fazey	OL	10.45	1989	A Christian	PB	8.84
U11 1998	H O'Brien	PB	11.16	1995	H Lawson	MW	10.09
2005	M Craggs	BB	11.16				
U12 2019	K Summerell	OL	10.88	1986	C Finucane	PB	12.42
Shot Put 3k	g			Shot P	ut 3kg		
U13 1982	R Giroud	MW	14.64	2020	E Kempson	LM	11.74
U14 2015	L Fox	BB	15.11	1992	B Payze	PB	12.88
U15				1995	L Wai	PB	13.96
U16				2016	l Taylor	PB	13.36
U17				2016	l Taylor	PB	12.37
Shot Put 4k	g			Shot P	ut 4kg		
U15 2003	T Grabe	OL	16.20				
U16 1998	J Hoftsee	OL	15.86				
Shot Put 5k	g						
U17 2000	J Hoftsee	OL	13.41				

Disc	us 350g				Discus 3	350g		
U6	2018	K Ogle	LM	13.47	2022	S McCarthy	BW	11.36
U7	2001	M O'Brien	BTM	19.79	2010	K Yates	BW	16.81
Disc	us 500g				Discus	500g		
U8	1992	A Prince	PB	24.70	1987	A Christian	PB	20.20
U9	1983	J Foley	BB	30.80	1989	A Christian	PB	25.14
U10	1978	A Foley	BB	34.28	1990	A Christian	PB	30.68
U11	2020	D Dawson	LM	28.82	2019	L Bussell	BW	27.17
Disc	us 750g				Discus	750g		
U12	1980	A Foley	BB	42.50	1992	A Christian	PB	34.34
U13	1982	R Giroud	MW	45.50	1991	B Payze	PB	37.80
Disc	us 1 kg				Discus	1 kg		
U14	1985	R Vogel	MP	49.08	1992	B Payze	PB	38.10
U15	1991	C Roebuck	MW	47.28	1993	B Payze	PB	39.68
U16	1999	J Hoftsee	OL	49.22	2004	L Smith	LM	42.34
U17					2009	S Fenwick	OL	38.03
Disc	us 1.5kg							
U16	2004	M Malone	OL	46.66				
U17	2022	X Miller	BW	40.86				

# **Competition Standards**

### **False Starts**

Little Athletics False Start Rules will be applied, in summary, any athlete who commits a false start shall be warned as follows:

### U7 – U8 age groups

Any individual athlete in each heat, shall be allowed a maximum of TWO (2) false starts without disqualification. Any individual athlete responsible for more than TWO (2) false starts shall be disqualified.

### U9 – U13 age groups

A maximum of TWO (2) false starts per race shall be allowed without disqualification, regardless of which athlete is responsible. Any athlete responsible for a subsequent false start shall be disqualified.

### U14 - U17 age groups

A maximum of ONE false start per race shall be allowed without disqualification, regardless of which athlete is responsible. Any athlete responsible for a subsequent false start shall be disqualified.

### **High Jump**

Competition at MAC commences with the bar at the heights listed in the table below:

	U9	U10	U11	U12	U13	U14	U15	U16	U17
BOYS	90cm	95cm	1.00m	1.10m	1.15m	1.20m	1.25m	1.30m	1.35m
GIRLS	85cm	90cm	95cm	1.05m	1.10m	1.15m	1.20m	1.25m	1.30m

Note: the starting height of state events differs from MAC competition. Please refer to the Athletics West website for State starting heights prior to nominating to participate in this event at state events.

Each athlete is allowed a practise run through / jump without the bar up. Each athlete is allowed three attempts at each height. The bar is raised in 5cm increments until all but the final six (6) athletes¹ have been eliminated. The bar is then raised a minimum of 2cm intervals. U9 and U10 athletes to use 'scissors' style only.

<sup>&</sup>lt;sup>1</sup> Final 6 athletes refers to the highest jumping athletes in an age group, regardless of the number of sites operating. The exception is the first two weeks when PB's are still being determined.

### **Long Jump**

U6 – U17 athletes can have a practice jump (if athlete desires) then each athlete is allowed three (3) individual measured jumps.

The front of mat for U6 to U9 will be 20 cm from the pit. For U10 to U12 the front of the mat will be 1m from the pit and for U13-17 front of the strip will be 1m from the pit. A 1m mat is used for U6 to U8, a 0.5m mat for U9 to U10, and a 0.2m mat/board/strip for U11 to U17.

### **Triple Jump**

Each athlete can have a practice jump (if athlete desires) then each is allowed three (3) jumps. The take-off board/mat same size as for long jump. The board settings are listed below:

BOYS & GIRLS	U11	U12	U13	U14	U15	U16	U17
Board (m)	Strip	Strip	Strip	Strip	Strip	Strip	Strip
Mat (m)	In full m	netre incre	ements o	commen	cing fron	1 5m	

Competitors can request to move the mat/board in metre increments up or down from the recommended distance. Distance measured from edge of mat closest to pit.

### **Shot Put**

U6 – U12 athletes have 1 practice and 1 measured throw in round 1, then 2 measured throws in round 2.

U13+ athletes are allowed 1 practice (if athlete desires), then 3 individual measured throws.

Listed below are the weights (in kilograms – kg) of implements for each age group:

	U6	U7	U8	U9	U10	U11	U12	U13	U14	U15	U16	U17
BOYS	1	1	1.5	2	2	2	2	3	4	4	5	5
GIRLS	1	1	1.5	2	2	2	2	3	3	3	3	3

### **Discus**

U6 – U12 athletes have 1 practice and 1 measured throw in round 1, then 2 measured throws in round 2.

U13+ athletes are allowed 1 practice (if athlete desires), then 3 individual measured throws.

Listed below are the weights of implements for each age group:

	U6	U7	U8	U9	U10	U11	U12	U13	U14	U15	U16	U17
BOYS	350g	350g	500g	500g	500g	500g	750g	750g	1kg	1kg	1.5kg	1.5kg
GIRLS	350g	350g	500g	500g	500g	500g	750g	750g	1kg	1kg	1kg	1kg

### Javelin

U6 – U12 athletes have 1 practice and 1 measured throw in round 1, then 2 measured throws in round 2.

U13+ athletes are allowed 1 practice (if athlete desires), then 3 individual measured throws.

Listed below are the weights of implements for each age group:

	U6	U7	U8	U9	U10	U11	U12	U13	U14	U15	U16	U17
BOYS	Vortex	Vortex	Turbo	Turbo	Turbo	400g	400g	600g	700g	700g	700g	700g
GIRLS	Vortex	Vortex	Turbo	Turbo	Turbo	400g	400g	400g	500g	500g	500g	500g

# Hurdles

The colour coding for hurdles spacing on the tape is:

	Girls U16-U17	Girls U15	Girls U11-U14	Girls U6-U10
Boys U16- <u>U17</u>	Boys U15	Boys U14	Boys U11-U13	Boys U6-U10
Blue	Yellow	White	Red	Black
110m	100m	90m	80m	60m

BOYS	90	10	8n	60	U10	111	U12	N13	D14	015	U16	U17	U13	U14	N15	016	117
Distance (m)	09	09	09	09	09	80	80	80	90	100	110	110	200	200	300	300	300
Height (cm)	30	30	45	45	09	09	89	92	92	9/	92	9/	89	92	9/	9/	92
Run in (m)	12	12	12	12	12	12	12	12	13	13	13.72	13.72	20	20	20	20	20
Distance between (m)	7	7	7	7	7	7	7	7	80	8.5	9.14	9.14	32	32	35	35	35
Run Out (m)	13	13	13	13	13	12	12	12	13	10.5	14.02	14.02	40	40	40	40	40
Number of flights	9	9	9	9	9	6	6	6	6	10	10	10	2	2	7	7	7
GIRLS	90	U2	N8	60	U10	U11	<b>U12</b>	U13	N14	U15	N16	U17	U13	N14	N15	N16	U17
Distance (m)	09	09	09	09	09	80	80	80	80	06	100	100	200	200	300	300	300
Height (cm)	n/a	n/a	45	45	09	09	89	92	9/	9/	92	9/	89	92	9/	9/	92
Run in (m)	12	12	12	12	12	12	12	12	12	13	13	13	20	20	20	20	20
Distance between (m)	7	7	7	7	7	7	7	7	7	8	8.5	8.5	35	35	35	35	35
Run Out (m)	13	13	13	13	13	12	12	12	12	13	10.5	10.5	40	40	40	40	40
Number of flights	9	9	9	9	9	6	6	6	6	6	10	10	2	2	7	7	7

# 2022-23 Achievement Ribbon Performance Levels - Girls

		_	_		_	_	_	_	_	_	_	_	_	_	_	_	_	_	_	_	_	_	_		_	_		_		_		_
GOLD	13			13			13			13			7			7			1			1		6	,		c	0			9	
#	တထ		6	1 00		တ	∞	7	6	∞	7	6	∞	7	6	∞	7	6	∞	7	80	7	9	7	ဖ	2	ú	0 4	o 4	4	დ ი	
Walk	9:38.1 11:36.9	12:51.7	9:38.1	11:36.9	12:51.7	8:58.2	10:34.4	11:27.1	9:02.2	10:56.4	11:45.7	9:16.8	11:17.4	12:30.6	7:28.4	8:22.9	9:01.3	7:54.9	8:33.5	8:59.0	4:54.7	5:28.1	5:56.8									
Triple	10.12 9.22	8.58	9.22	8.36	1.73	9.47	8.10	7.32	9.22	90.8	7.14	8.46	7.23	6.25	7.81	89.9	5.71															
Long	4.72	3.87	4.39	3.94	3.69	4.41	3.81	3.42	4.29	3.67	3.27	3.91	3.34	2.95	3.64	3.13	2.79	3.62	3.08	2.76	3.30	2.80	2.44	2.94	2.49	2.25	C C	2.00	1.95	2.15	1.83	
High Jump	1.41	1.26	1.40	1.28	1.20	1.40	1.26	1.20	1.35	1.21	1.1	1.22	1.13	1.05	1.16	1.06	1.00	1.07	0.97	06.0	1.02	06.0	0.85									
Javelin	23.76 19.36	15.72	23.40	16.49	12.34	No	standard		21.48	15.80	11.59	18.95	13.92	10.67	16.28	11.48	8.53	16.08	12.31	8.90	11.06	9.29	7.83	9.72	7.41	6.01	Vortex	0.73	6.70	8.27	6.03 4.42	
Discus	26.18 19.94	15.59	21.21	16.56	13.56	19.77	16.72	13.97	20.88	15.51	11.98	18.76	13.80	10.70	16.84	12.31	9.94	16.76	11.90	9.24	12.35	9.49	7.47	10.37	7.52	5.85			5.47	7.21	5.47 4.34	
Shot Put	9.62 8.05	6.84	8.44	96.9	6.19	8.05	6.63	5.58	7.00	5.93	5.16	7.46	6.23	5.33	6.78	5.50	4.60	6.05	4.88	3.96	4.95	3.98	3.27	4.76	3.71	3.04		9 2	standard	1	No standard	
Long Hurdles	52.90 60.64	68.26	26.07	62.78	66.72	33.79	36.84	38.86	33.51	37.83	40.72																					
Short Hurdles	No standard		17.29	19.26	20.36	14.90	17.14	18.67	15.76	18.76	20.65	-14	No	stalldald		No	stalldald	12.86	14.17	15.07	12.45	14.00	14.79	13.56	14.72	15.60	97 07	13.10	15.67	14.93	16.32 17.74	
1500m	6:06.5 6:47.5	7:32.4	6:02:9	7:12.4	8:24.9	5:20.5	6:52.1	7:56.8	5:42.8	6:51	7:44.5	2:22:9	7:5.3	7:36.8	8:60:9	7:06.0	7:43.1															
800m	2:42.9 3:00.7	3:14.1	2:48.9	3:28.7	3:57.2	2:38.8	3:14.7	3:41.0	2:41.8	3:11.9	3:34.2	2:53.8	3:19.6	3:37.3	3:01.2	3:26.2	3:42.6	3:07.9	3:31.9	3:47.1	3:15.8	3:45.2	4:06.2	500m 1:58.7	2:17.7	2:31.2	300m	1.17.5	1:24.4			
400m	1:05.4 1:20.3	1:40.8	1:08.1	1:20.2	1:29.0	1:06.7	1:17.2	1:24.3	1:07.2	1:19.0	1:27.8	1:10.9	1:23.3	1:31.6	1:15.2	1:28.6	1:34.8	1:20.3	1:30.6	1:36.5	1:24.8	1:37.1	1:46.4									
200m	28.20 31.42	33.01	29.85	33.07	35.08	29.12	32.16	33.84	29.00	32.84	35.87	30.86	35.33	38.40	32.36	36.86	39.74	34.42	38.41	41.33	36.47	41.28	44.86	38.98	43.67	46.32	40 66	42.33	51.15	14	No standard	
100m	13.39 14.59	15.40	14.11	15.26	15.95	13.93	15.21	15.83	14.01	15.72	17.15	14.78	16.53	17.72	15.30	16.94	18.32	16.17	17.72	18.70	16.70	18.74	19.90	18.30	20.06	21.02	10.67	23.07	22.77	20.80	24.45 27.02	
70m																		11.49	12.38	13.04	11.79	13.10	13.92	12.84	13.96	14.68	10.61	13.07	15.62	15.14	17.07 17.45	
	8 B R																								<u>~</u>						<u>د</u> ن	l
	16 16	Ŧ	÷	÷÷	Ë	÷	÷	Ť	1,	÷	÷	7	-	7	-	7	÷	7	10	Ŧ	6	0	6	00	0	$\infty$	1	<u> </u>	<b>'</b>	9	9	

Note: There is insufficient data for U17 ribbon achievements. U16 data can be used noting some differences in distances and weights. There is no standard for ribbons in events started in the last two years or where there have been weight changes.

# 2022-23 Achievement Ribbon Performance Levels - Boys

9		~			~			~			~						_			_			_												
GOLD		13			13			13			13			7			7			7			7		•	ກ				∞				9	
#	6	1 00	,	၈	∞	7	6	∞	7	6	∞	7	6	∞	7	6	∞	7	6	∞	7	8	7	9		,	9	2		9	2	4	4	ო ი	1
Walk	9:57.3	10:26.9	11:48./	9:57.3	10:26.9	11:48.7	9:04.6	10:28.8	11:44.5	8:20:8	10:21	10:51	9:52:8	10:49	11:39	6:49.8	7:55.4	8:38.6	7:28.3	8:35.4	9:21.2	4:39.1	5:20.4	5:50.7											
Triple	10.47	9.99	9.67	11.35	10.38	9.76	10.47	9.39	8.77	9.83	8.58	7.73	9.01	7.88	7.19	8.16	7.13	6.42																	
Long	5.21	4.62	4.34	5.69	2.00	4.53	5.16	4.43	3.78	4.76	4.10	3.73	4.33	3.69	3.31	3.88	3.36	3.06	3.79	3.20	2.91	3.45	2.98	2.71	(	3.12	2.67	2.39		2.82	2.46	2.15	2.50	2.11	:
High Jump	1.54	1.49	1.46	1.61	1.45	1.36	1.55	1.35	1.20	1.50	1.32	1.20	1.35	1.19	1.09	1.27	1.1	1.00	1.11	1.01	0.95	1.05	0.93	0.80											
Javelin	37.12		24.91	35.92	27.71	21.97	31.48	22.27	17.11	24.20	18.59	15.03	24.34	17.34	12.88	21.56	14.88	11.37	22.32	15.22	10.87	16.41	12.49	9.76		13.66	10.30	99.7	Vortex	19.01	12.99	98.6	16.01	9.29 6.70	;
Discus	Š	standard		34.97	26.82	22.50	9	standard		23.95	18.82	14.92	22.70	16.51	13.24	18.12	14.51	11.62	19.19	14.12	10.82	15.48	11.92	9.67		12.89	9.65	7.31		11.69	9.03	6.92		6.62	
Shot Put	8	standard		10.82	8.99	7.87	9N	standard		8.53	6.98	5.80	8.18	6.32	5.11	7.43	6.17	5.25	6.61	5.28	4.42	5.42	4.44	3.81	ı	5.09	4.14	3.53		8	standard		2	standard	
Long Hurdles	44.81	47.78	20.76	44.55	51.76	56.25	29.26	33.72	37.00	31.00	35.24	38.49																							
Short Hurdles	No	standard		15.73	17.29	18.40	14.29	17.51	19.27	13.95	17.04	19.15	No	standard		-14	NO etandard	stalldald	12.26	14.28	15.01	12.06	13.29	14.08	İ	12.71	14.17	14.91		12.41	13.56	14.43	13.39	15.61 16.96	)
1500m	4:51.9	5:25.1	5:55.6	4:48.3	5:28.7	6:12.1	4:55.9	5:58.7	6:15.4	5:06.5	6:06.2	6:35.2	5:28.9	6:16.0	6:54.5	5:41.8	6:32.7	7:06.1																	
800m	2:18.0	2:33.4	2:45.5	2:15.7	2:38.0	2:54.4	2:24.8	2:49.9	3:04.8	2:32.3	2:55.6	3:11.9	2:42.0	3:04.5	3:22.0	2:49.4	3:13.0	3:26.6	2:51.3	3:23.1	3:39.9	3:00:8	3:26.4	3:38.8	500m	1:51.2	2:08.4	2:22.3	300m	1:05.5	1:14.7	1:21.6			
400m	0:56.3	1:02.3	1:05.1	0:52.0	1:01.4	1:07.1	0:57.7	1:08.6	1:14.8	1:02.5	1:14.6	1:23.8	1:08.6	1:17.4	1:22.6	1:12.1	1:23.6	1:29.5	1:16.0	1:28.0	1:35.9	1:19.6	1:30.2	1:37.3											
200m	25.45	27.26	28.10	25.23	27.42	29.31	26.59	29.74	32.02	27.63	31.58	34.43	29.53	33.25	34.65	31.64	35.18	37.68	31.94	37.90	39.80	34.76	39.01	41.42	I	37.16	41.98	46.13		40.87	44.86	47.40	8 N	standard	
100m	12.52	13.06	13.47	12.48	13.40	14.04	13.05	14.03	14.86	13.72	15.15	16.23	14.42	15.79	16.66	15.31	16.91	17.51	15.57	17.66	18.64	16.65	18.16	19.29	į	17.36	19.33	21.03		18.80	20.51	21.91	20.73	23.38	10::1
70m																			11.02	12.37	13.01	11.63	12.73	13.51		12.33	13.50	14.23		13.32	14.35	15.01	14.13	16.09	?
		5 5 5 7							14 G			13 G					1 R			10 R			0 د			я 20								დ დ	

Note: There is insufficient data for U17 ribbon achievements. U16 data can be used noting some differences in distances and weights. There is no standard for ribbons in events started in the last two years or where there have been weight changes.



Hear the ROAR!

See the ROAR!

Be the ROAR!

www.melvilleroar.com

@melvilleathletics